FIRE DISTRICT NO. 1 TOWNSHIP OF EVESHAM



BURLINGTON COUNTY, NEW JERSEY

REPORT OF AUDIT

WITH SUPPLEMENTARY INFORMATION

FOR THE YEAR ENDED DECEMBER 31, 2017



FIRE DISTRICT NO. 1 TOWNSHIP OF EVESHAM, NEW JERSEY

Table of Contents

	<u>Page</u>
ROSTER OF OFFICIALS AND SURETY BONDS	1
FINANCIAL SECTION	
Independent Auditor's Report Report on Internal Control over Financial Reporting and on Compliance and Other Matters Based on an Audit of Financial Statements Performed in	3
Accordance with Government Auditing Standards	5
Required Supplementary Information - Part I Management's Discussion and Analysis	8
Basic Financial Statements	
A. Government-wide Financial Statements:	
A-1 Statement of Net Position A-2 Statement of Activities	18 19
B. Fund Financial Statements:	
Governmental Funds: B-1 Balance Sheet B-2 Statement of Revenues, Expenditures, and Changes in Fund Balances B-3 Reconciliation of the Statement of Revenues, Expenditures, and Changes	21 23
in Fund Balances of Governmental Funds to the Statement of Activities	25
Notes to the Financial Statements	26
Required Supplementary Information - Part II	
C. Budgetary Comparison Schedules:	
 C-1 Budgetary Comparison Schedule - General Fund C-2 Budgetary Comparison Schedule - Special Revenue Fund C-3 Notes to Required Supplementary Information - Part II 	54 N/A
Budgetary Comparison Schedule - Note to RSI	58
Required Supplementary Information - Part III	
Schedules Related to Accounting and Reporting for Pensions:	
RSI-1 Schedule of the Fire District's Proportionate Share of the Net Pension Liability - PERS	60
RSI-2 Schedule of the Fire District's Contributions – PERS RSI-3 Schedule of the Fire District's Proportionate Share of the Net Pension	61
Liability - PFRS RSI-4 Schedule of the Fire District's Contributions - PFRS	62 63
RSI-5 Notes to Required Supplementary Information - Part III	64

FIRE DISTRICT NO. 1 TOWNSHIP OF EVESHAM, NEW JERSEY

Table of Contents (Cont'd)

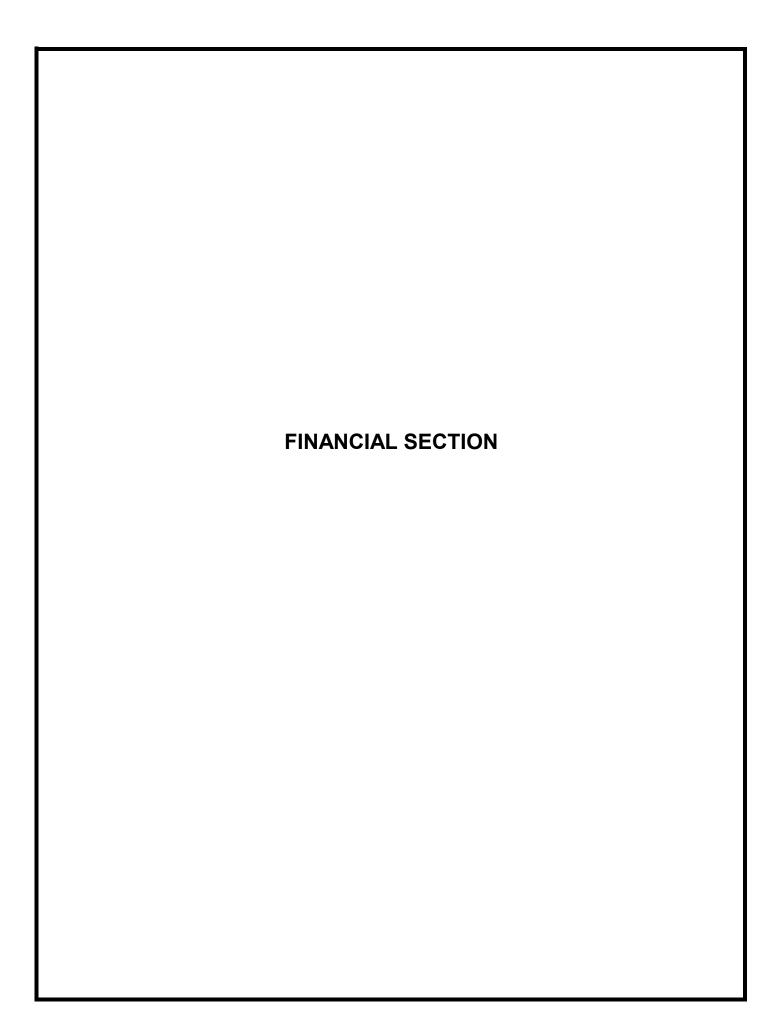
	<u>Page</u>
FINANCIAL SECTION (CONT'D)	
Other Supplementary Information	
F. Capital Projects Fund:	
F-1 Summary Statement of Project Expenditures - Budgetary	67
I. Long-Term Debt:	
 I-1 Schedule of General Obligation Bonds I-2 Schedule of Obligations under Capital Leases I-3 Budgetary Comparison Schedule - Debt Service Fund 	69 N/A 70
Schedule of Findings and Recommendations	
Schedule of Financial Statement Findings	72
Summary Schedule of Prior Year Audit Findings and Recommendations as Prepared by Management	73
APPRECIATION	74

FIRE DISTRICT NO. 1 TOWNSHIP OF EVESHAM, NEW JERSEY

Roster of Officials and Surety Bonds

<u>Name</u>	<u>Title</u>	Amount of Surety Bond
Board of Commissioners		
Robert Costello	President	(A)
Thomas Conkey	Vice President	(A)
Ronald Snyder	Secretary	(A)
Clayton Brunges	Treasurer	(A)
Todd Young	Member	(A)

⁽A) Crime Policy - Excess Public Officials Bond in the amount of \$2,000,000.00 per loss through Municipal Excess Liability Joint Insurance Fund (insurance policy is in the name of the Township of Evesham).





INDEPENDENT AUDITOR'S REPORT

Board of Fire Commissioners Fire District No. 1 Township of Evesham Marlton, New Jersey 08053

Report on the Financial Statements

We have audited the accompanying financial statements of the governmental activities and each major fund of the Township of Evesham Fire District No. 1, in the County of Burlington, State of New Jersey, as of and for the year ended December 31, 2017, and the related notes to the financial statements, which collectively comprise the Fire District's basic financial statements as listed in the table of contents.

Management's Responsibility for the Financial Statements

Management is responsible for the preparation and fair presentation of these financial statements in accordance with accounting principles generally accepted in the United States of America; this includes the design, implementation, and maintenance of internal control relevant to the preparation and fair presentation of financial statements that are free from material misstatement, whether due to fraud or error.

Auditor's Responsibility

Our responsibility is to express opinions on these financial statements based on our audit. We conducted our audit in accordance with auditing standards generally accepted in the United States of America; the standards applicable to financial audits contained in *Government Auditing Standards*, issued by the Comptroller General of the United States; and in compliance with audit requirements as prescribed by the Bureau of Authority Regulation, Division of Local Government Services, Department of Community Affairs, State of New Jersey. Those standards require that we plan and perform the audit to obtain reasonable assurance about whether the financial statements are free from material misstatement.

An audit involves performing procedures to obtain audit evidence about the amounts and disclosures in the financial statements. The procedures selected depend on the auditor's judgment, including the assessment of the risks of material misstatement of the financial statements, whether due to fraud or error. In making those risk assessments, the auditor considers internal control relevant to the Fire District's preparation and fair presentation of the financial statements in order to design audit procedures that are appropriate in the circumstances, but not for the purpose of expressing an opinion on the effectiveness of the Fire District's internal control. Accordingly, we express no such opinion. An audit also includes evaluating the appropriateness of accounting policies used and the reasonableness of significant accounting estimates made by management, as well as evaluating the overall presentation of the financial statements.

We believe that the audit evidence we have obtained is sufficient and appropriate to provide a basis for our audit opinions.

Opinions

In our opinion, the financial statements referred to above present fairly, in all material respects, the respective financial position of the governmental activities and each major fund of the Township of Evesham Fire District No. 1, in the County of Burlington, State of New Jersey, as of December 31, 2017, and the respective changes in financial position for the year then ended in accordance with accounting principles generally accepted in the United States of America.

39200

Other Matters

Required Supplementary Information

Accounting principles generally accepted in the United States of America require that the management's discussion and analysis, budgetary comparison information, schedule of the Fire District's proportionate share of the net pension liability, and schedule of the Fire District's contributions, as listed in the table of contents, be presented to supplement the basic financial statements. Such information, although not a part of the basic financial statements, is required by the Governmental Accounting Standards Board who considers it to be an essential part of financial reporting for placing the basic financial statements in an appropriate operational, economic, or historical context. We have applied certain limited procedures to the required supplementary information in accordance with auditing standards generally accepted in the United States of America, which consisted of inquiries of management about the methods of preparing the information and comparing the information for consistency with management's responses to our inquiries, the basic financial statements, and other knowledge we obtained during our audit of the basic financial statements. We do not express an opinion or provide any assurance on the information because the limited procedures do not provide us with sufficient evidence to express an opinion or provide any assurance.

Other Information

Our audit was conducted for the purpose of forming opinions on the financial statements that collectively comprise the Township of Evesham Fire District No. 1's basic financial statements. The accompanying major fund supporting statements and schedules are presented for purposes of additional analysis, as required by the Bureau of Authority Regulation, Division of Local Government Services, Department of Community Affairs, State of New Jersey, and are not a required part of the basic financial statements.

The accompanying major fund supporting statements and schedules are the responsibility of management and were derived from and relate directly to the underlying accounting and other records used to prepare the basic financial statements. Such information has been subjected to the auditing procedures applied in the audit of the basic financial statements and certain additional procedures, including comparing and reconciling such information directly to the underlying accounting and other records used to prepare the basic financial statements or to the basic financial statements themselves, and other additional procedures in accordance with auditing standards generally accepted in the United States of America. In our opinion, the accompanying major fund supporting statements and schedules are fairly stated, in all material respects, in relation to the basic financial statements as a whole.

Other Reporting Required by Government Auditing Standards

In accordance with *Government Auditing Standards*, we have also issued our report dated June 21, 2018 on our consideration of the Township of Evesham Fire District No. 1's internal control over financial reporting and on our tests of its compliance with certain provisions of laws, regulations, contracts, and grant agreements and other matters. The purpose of that report is solely to describe the scope of our testing of internal control over financial reporting and compliance and the results of that testing, and not to provide an opinion on the effectiveness of the Township of Evesham Fire District No. 1's internal control over financial reporting or on compliance. That report is an integral part of an audit performed in accordance with *Government Auditing Standards* in considering the Township of Evesham Fire District No. 1's internal control over financial reporting and compliance.

Respectfully submitted,

BOWMAN & COMPANY LLP Certified Public Accountants

BOWMAN & COMPANY LLP

& Consultants

Voorhees, New Jersey June 21, 2018



REPORT ON INTERNAL CONTROL OVER FINANCIAL REPORTING AND ON COMPLIANCE AND OTHER MATTERS BASED ON AN AUDIT OF FINANCIAL STATEMENTS PERFORMED IN ACCORDANCE WITH GOVERNMENT AUDITING STANDARDS

INDEPENDENT AUDITOR'S REPORT

Board of Fire Commissioners Fire District No. 1 Township of Evesham Marlton, New Jersey 08053

We have audited, in accordance with the auditing standards generally accepted in the United States of America, the standards applicable to financial statement audits contained in *Government Auditing Standards*, issued by the Comptroller General of the United States, and in compliance with audit requirements as prescribed by the Bureau of Authority Regulation, Division of Local Government Services, Department of Community Affairs, State of New Jersey, the financial statements of the governmental activities and each major fund of the Township of Evesham Fire District No. 1, in the County of Burlington, State of New Jersey, as of and for the year ended December 31, 2017, and the related notes to the financial statements, which collectively comprise the Fire District's basic financial statements, and have issued our report thereon dated June 21, 2018.

Internal Control over Financial Reporting

In planning and performing our audit of the financial statements, we considered the Township of Evesham Fire District No. 1's internal control over financial reporting (internal control) to determine the audit procedures that are appropriate in the circumstances for the purpose of expressing our opinions on the financial statements, but not for the purpose of expressing an opinion on the effectiveness of the Fire District's internal control. Accordingly, we do not express an opinion on the effectiveness of the Township of Evesham Fire District No. 1's internal control.

A deficiency in internal control exists when the design or operation of a control does not allow management or employees, in the normal course of performing their assigned functions, to prevent, or detect and correct, misstatements on a timely basis. A material weakness is a deficiency, or combination of deficiencies, in internal control, such that there is a reasonable possibility that a material misstatement of the entity's financial statements will not be prevented, or detected and corrected on a timely basis. A significant deficiency is a deficiency, or a combination of deficiencies, in internal control that is less severe than a material weakness, yet important enough to merit attention by those charged with governance.

Our consideration of internal control was for the limited purpose described in the first paragraph of this section and was not designed to identify all deficiencies in internal control that might be material weaknesses or significant deficiencies. Given these limitations, during our audit we did not identify any deficiencies in internal control that we consider to be material weaknesses. However, material weaknesses may exist that have not been identified.

Compliance and Other Matters

As part of obtaining reasonable assurance about whether the Township of Evesham Fire District No. 1's financial statements are free from material misstatement, we performed tests of its compliance with certain provisions of laws, regulations, contracts, and grant agreements, noncompliance with which could have a direct and material effect on the determination of financial statement amounts. However, providing an opinion on compliance with those provisions was not an objective of our audit, and accordingly, we do not express such an opinion. The results of our tests disclosed no instances of noncompliance or other matters that are required to be reported under *Government Auditing Standards*, and audit requirements as prescribed by the Bureau of Authority Regulation, Division of Local Government Services, Department of Community Affairs, State of New Jersey.

39200

Purpose of this Report

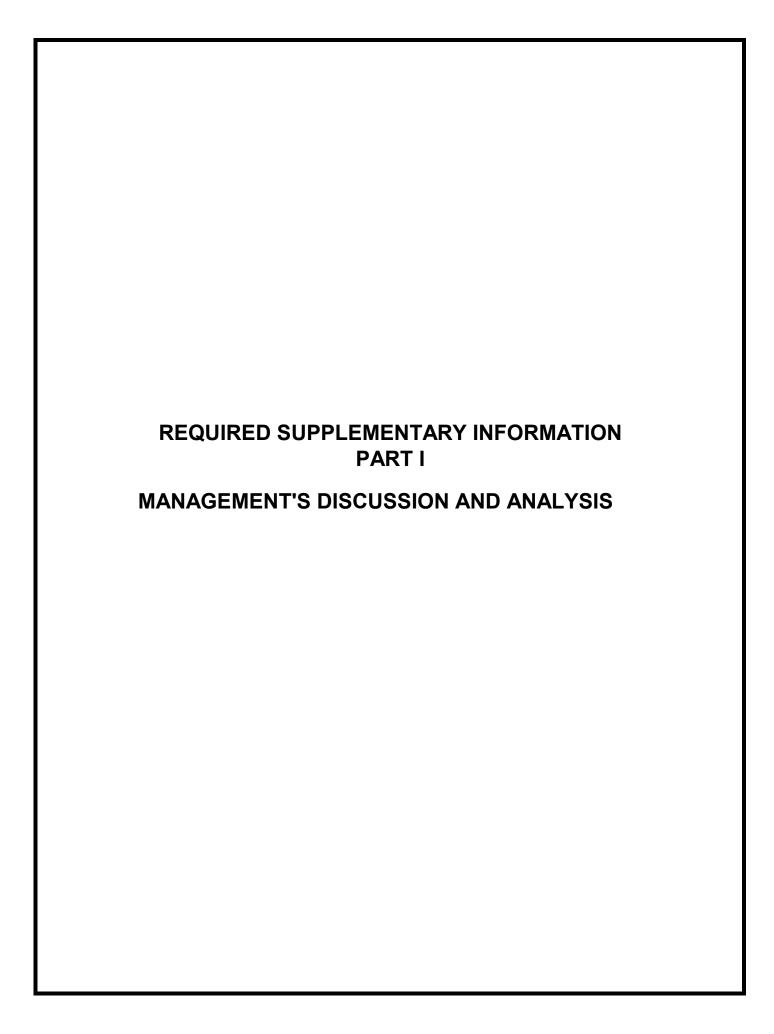
The purpose of this report is solely to describe the scope of our testing of internal control and compliance and the results of that testing, and not to provide an opinion on the effectiveness of the entity's internal control or on compliance. This report is an integral part of an audit performed in accordance with *Government Auditing Standards* and audit requirements as prescribed by the Bureau of Authority Regulation, Division of Local Government Services, Department of Community Affairs, State of New Jersey, in considering the Fire District's internal control and compliance. Accordingly, this communication is not suitable for any other purpose.

Respectfully submitted,

BOWMAN & COMPANY LLP Certified Public Accountants

& Consultants

Voorhees, New Jersey June 21, 2018



Management's Discussion and Analysis For the Year Ended December 31, 2017 (Unaudited)

As management of the Evesham Township Fire District No. 1 (hereafter referred to as the "Fire District"), we offer readers of the Fire District's financial statements this narrative overview and analysis of the financial activities for the year ended December 31, 2017. The intent of this discussion and analysis is to look at the Fire District's financial performance as a whole; readers should also review the information furnished in the notes to the basic financial statements and financial statements to enhance their understanding of the Fire District's financial performance.

FINANCIAL HIGHLIGHTS

- The net position of the Fire District, which represents the difference between the summation of assets and deferred outflows of resources, and the summation of liabilities and deferred inflows of resources, resulted in a deficit of \$13,466,328.90 at the close of the current year. This deficit is directly attributable to the recognition of long-term liabilities (pensions and compensated absences) that the Fire District is not required to fund in accordance with State budgetary rules and regulations. These long-term liabilities are funded on a pay-as-you-go basis through budget appropriations.
- As of the close of the current year, the Fire District's governmental funds reported combined ending fund balances of \$3,829,897.52, an increase of \$94,714.27, or three percent (3%), in comparison with the prior year.
- At the end of the current year, unassigned fund balance for the general fund was \$2,862,140.66, approximately a nine percent (9%) increase from that of the prior year.
- During the current year, the Fire District reduced its obligations for debt service by \$785,000.00 and \$150,000.00 for outstanding general obligation bonds and bond anticipation notes, respectively.

USING THIS REPORT OF AUDIT

This report of audit consists of a series of financial statements. The statement of net position and the statement of activities provide information about the activities of the Fire District as a whole and present a longer-term view of the Fire District's finances. Fund financial statements for the governmental activities tell how these services are financed in the short term as well as what remains for future spending. These fund financial statements also report the Fire District's operations in more detail than the government-wide statements by providing information about the Fire District's most significant funds.

Reporting the Fire District as a Whole

One of the most important questions asked about the Fire District's finances is, "Is the Fire District as a whole better off or worse off as a result of the year's activities?" The statement of net position and the statement of activities report information about the Fire District as a whole and about its activities in a way that helps answer this question. These statements include all assets, deferred outflows of resources, liabilities, and deferred inflows of resources using the accrual basis of accounting, which is similar to the accounting used by most private-sector companies. All of the current year's revenues and expenses are taken into account regardless of when cash is received or paid.

Management's Discussion and Analysis For the Year Ended December 31, 2017 (Unaudited)

USING THIS REPORT OF AUDIT (CONT'D)

Reporting the Fire District as a Whole (Cont'd)

These two statements report the Fire District's *net position* and changes in it. You can think of the Fire District's net position - which represents the difference between the summation of assets and deferred outflows of resources, and the summation of liabilities and deferred inflows of resources - as one way to measure the Fire District's financial health, or *financial position*. Over time, *increases or decreases* in the Fire District's net position is one indicator of whether its *financial health* is improving or deteriorating. You will need to consider other nonfinancial factors, however, such as changes in the Fire District's property tax base and the condition of the Fire District's capital assets, to assess the *overall health* of the Fire District.

In the statement of net position and the statement of activities, we classify the Fire District as one kind of activity, that being governmental activities. This is where all of the Fire District's basic services are reported, which include fire-fighting services. Property taxes, uniform fire safety act fees, and state and federal grants primarily finance these activities.

Reporting the Fire District's Most Significant Funds

The fund financial statements provide detailed information about the most significant funds, not the Fire District as a whole. A fund is a grouping of related accounts that is used to maintain control over resources that have been segregated for specific activities or objectives. The Fire District, like other state and local governments, uses fund accounting to ensure and demonstrate compliance with finance-related legal requirements. The Fire District maintains one fund type, *governmental*.

Governmental funds - The operational activities of the Fire District are reported in the governmental funds, which focus on how money flows into and out of those funds and the balances left at year-end that are nonspendable, restricted, committed, assigned, or unassigned. These classifications of fund balance show the nature and extent of constraints placed on the Fire District's fund balances by law, creditors, Fire District Board of Commissioners, and the Fire District's annually adopted budget. Unassigned fund balance is available for spending for any purpose. These funds are reported using an accounting method called modified accrual accounting, which measures cash and all other financial assets that can readily be converted to cash. The governmental fund statements provide a detailed short-term view of the Fire District's general government operations and the basic services it provides. Governmental fund information helps you determine whether there are more or fewer financial resources that can be spent in the near future to finance the Fire District's programs. We describe the relationship (or differences) between governmental activities (reported in the statement of net position and the statement of activities) and governmental funds in a reconciliation at the bottom of the fund financial statements.

The Fire District maintains four individual governmental funds. Information is presented separately in the governmental fund balance sheet and in the governmental fund statement of revenues, expenditures, and changes in fund balances for the general fund, special revenue fund, capital projects fund, and debt service fund.

Management's Discussion and Analysis For the Year Ended December 31, 2017 (Unaudited)

THE FIRE DISTRICT AS A WHOLE

During 2017, the Fire District's net position increased by \$166,488.19, increasing from a deficit of \$13,632,817.09 in 2016 to a deficit of \$13,466,328.90. Our analysis that follows focuses on the net position (Table 1) and changes in net position (Table 2) of the Fire District's governmental-type activities.

TABLE 1 NET POSITION AS OF DECEMBER 31,						
	<u>2017</u>	<u>2016</u>				
Current and Other Assets Capital Assets, net	\$ 3,918,014.66 3,695,559.75	\$ 3,767,347.69 4,402,875.75				
Total Assets	7,613,574.41	8,170,223.44				
Deferred Outflows of Resources	3,465,858.00	5,588,059.00				
Other Liabilities Long-Term Liabilities Outstanding	1,458,209.17 19,535,359.14	1,372,149.83 25,260,203.70				
Total Liabilities	20,993,568.31	26,632,353.53				
Deferred Inflows of Resources	3,552,193.00	758,746.00				
Net Investment in Capital Assets Restricted Unrestricted (Deficit)	737,169.06 52,340.45 (14,255,838.41)	499,235.80 72,710.99 (14,204,763.88)				
Total Net Position (Deficit)	\$ (13,466,328.90)	\$ (13,632,817.09)				

In total, assets decreased by \$556,649.03, deferred outflows of resources decreased by \$2,122,201.00, liabilities decreased by \$5,638,785.22, and deferred inflows of resources increased by \$2,793,447.00. The decrease in assets was primarily attributable to the depreciation of the Fire District's capital assets, which for 2017 totaled \$720,786.00.

The decreases in deferred outflows of resources, liabilities, and increase in deferred inflows of resources, are mainly attributable to the change in the Fire District's proportionate share of its liability associated with the Public Employees' Retirement System and the Police and Firemen's Retirement System (see note 7 of the notes to financial statements).

\$737,169.06 of the Fire District's net position at the end of the current year reflects its net investment in capital assets (i.e., equipment and vehicles). This component represents capital assets, net of accumulated depreciation, and net of outstanding balances of borrowings used for the acquisition, construction, or improvement of those assets.

The Fire District uses these assets to provide fire-fighting services to the citizens of the Township of Evesham; consequently, these assets are not available for future spending. Although the Fire District's investment in its capital assets is reported net of related debt, it should be noted that the resources needed to repay this debt must be provided from other sources since the capital assets themselves cannot be used to liquidate these liabilities.

An additional component of the Fire District's net position, \$52,340.45, represents resources that are restricted. These amounts consist of amounts restricted for voter-approved capital projects.

Management's Discussion and Analysis For the Year Ended December 31, 2017 (Unaudited)

THE FIRE DISTRICT AS A WHOLE (CONT'D)

The third and final component of net position is unrestricted. The unrestricted net position at year-end is a deficit of \$14,255,838.41. This component represents resources and uses that do not meet the criteria of the aforementioned two components of net position. As stated previously, this deficit is directly attributable to the recognition of long-term liabilities, specifically related to pensions, in which the Fire District is not required to fund in accordance with State budgetary rules and regulations, but instead funds on a pay-as-you-go basis via contractual contributions.

Table 2 that follows illustrates the changes in net position of the Fire District's governmental activities.

TABLE 2 CHANGES IN NET POSITION FOR THE YEARS ENDED DECEMBER 31,						
	<u>2017</u>		<u>2016</u>			
Expenses: Operating Appropriations: Administration Cost of Operations and Maintenance Operating Appropriations Offset with Revenues Interest on Long-Term Debt	\$ 593,10 7,528,40 241,20 118,79	00.11 31.73				
Total Program Expenses	8,481,5	52.97	9,577,839.96			
Program Revenues: Charges for Services Operating Grants and Contributions	1,227,53 221,93		1,374,739.72 225,712.00			
Net Program Expenses	7,032,0	88.59	7,977,388.24			
General Revenues: Property Taxes: Levied for General Purposes Levied for Debt Service Investment Earnings Miscellaneous Income Gain on Sale of Capital Assets	37,0		6,188,246.37 1,046,277.63 3,797.63 26,144.85 3,625.00			
Total General Revenues	7,198,5	76.78	7,268,091.48			
Change in Net Position	166,4	88.19	(709,296.76)			
Net Position (Deficit), January 1	(13,632,8	17.09)	(12,923,520.33)			
Net Position (Deficit), December 31	\$ (13,466,32	28.90) \$	(13,632,817.09)			

Management's Discussion and Analysis For the Year Ended December 31, 2017 (Unaudited)

THE FIRE DISTRICT AS A WHOLE (CONT'D)

During 2017, the Fire District's revenues decreased by \$220,502.04, decreasing from \$8,868,543.20 in 2016 to \$8,648,041.16 in 2017. The net decrease in revenues is largely attributable to the following:

- amount to be raised by taxation for 2017 decreased from 2016 by \$99,001.00, or 1%;
- and, charges for services from emergency medical service billings decreased by \$147,208.34, or 11%, as
 this revenue is directly driven by the need for such emergency medical services.

Other revenues of the Fire District increased from 2016 but by only marginal amounts.

Property taxes constituted approximately eighty-three percent (83%) of total revenues for governmental activities for the Fire District for the year 2017. In addition, charges for services, which resulted from emergency medical service billings and uniform fire safety act fees, and operating and capital grants and contributions, constituted approximately seventeen percent (17%) of total revenues for governmental activities.

During 2017, the Fire District's expenses decreased by \$1,096,286.99, decreasing from \$9,577,839.96 in 2016 to \$8,481,552.97 in 2017. The primary cause of this decrease was attributable to the Fire District's change in its proportionate share of its pension liability. Pension expense for administration, cost of operations and maintenance, and operating appropriations offset with revenues decreased from 2016 by \$39,217.05, \$1,137,801.20, and \$36,920.43, respectively.

THE FIRE DISTRICT'S FUNDS

As the Fire District completed the year, its governmental funds reported a *combined* fund balance of \$3,829,897.52, which is an increase over last year's total *combined* fund balance of \$94,714.27. Of the combined ending fund balances of \$3,829,897.52, approximately seventy-three percent (73%) constitutes unassigned fund balance in the amount of \$2,806,243.96. The remainder of fund balance is assigned to indicate that it is not available for new spending because of the following: (1) assigned to liquidate contracts and purchase orders of the prior period (\$17,201.11), and (2) assigned to the 2018 budget for subsequent year's expenditures (\$954,112.00).

General fund - The general fund is the general operating fund of the Fire District and is used to account for the inflows and outflows its of financial resources. The acquisition of certain capital assets, such as fire-fighting and emergency medical apparatus and equipment, is accounted for in the general fund when it is responsible for the financing of such expenditures. At the end of the current year, most of the Fire District's unassigned fund balance resided in the general fund, which totaled \$2,862,140.66.

During the current year, the fund balance of the Fire District's general fund increased by \$170,981.51. The primary factors affecting the fund balance of the general fund are as follows:

- the Fire District sold capital assets for a total amount of \$20,740.00;
- the Fire District cancelled \$23,459.44 of prior year accounts payable balances;
- a position was budgeted for 2017, however the employee retired in April 2017 and was not replaced; therefore, the Fire District did not have to incur salary and related expenses of approximately \$40,000.00;
- and, another position was budgeted for 2017, however the Fire District did not hire an employee for the
 position until September 2017; therefore, the Fire District did not have to incur salary and related expenses
 of approximately \$58,000.00.

Management's Discussion and Analysis For the Year Ended December 31, 2017 (Unaudited)

THE FIRE DISTRICT'S FUNDS (CONT'D)

Special revenue fund - The special revenue fund is used to account for and report the proceeds of specific revenue sources, such as state or federal government grants, that are restricted or committed to expenditure for specified purposes other than debt service or capital projects. The Fire District did not have any activity in this fund during the current year.

Capital projects fund - The capital projects fund is used to account for and report financial resources that are restricted, committed, or assigned to expenditure for capital outlays, including the acquisition or construction of major capital facilities such as fire houses, firefighting apparatus, and emergency medical equipment. Generally, the financial resources of the capital projects fund are derived from the issuance of debt or by the utilization of fund balance, which must be authorized by the voters as a separate question on the ballot either during the annual election or at a special election.

At a special election held on December 11, 2007, the Fire District proposed a capital ballot question to the voters. The voter-approved capital project authorized the Fire District to acquire six pieces of fire apparatus along with the associated equipment; to renovate and improve the Main Street Station, Kings Grant Station, and the Kettle Run Station; and to acquire furniture, fixtures, and equipment for the station renovations and improvements. The Fire District was approved to expend an amount not to exceed \$3,500,000.00 for the foregoing capital projects, and on March 26, 2009, issued general obligation bonds in the amount of \$3,500,000.00 to permanently fund the projects. As of December 31, 2017, the restricted fund balance of this project is \$4,166.87.

At the annual election held on February 19, 2011, the Fire District proposed a capital ballot question to the voters. The voter-approved ballot question authorized the Fire District to acquire five new fire rescue vehicles along with the associated equipment; and to complete various improvements at the Fire District's facilities. The Fire District was approved to expend an amount not to exceed \$1,000,000.00 for the foregoing capital projects, and on May 8, 2013, the Fire District issued a bond anticipation note for \$750,000.00 to partially provide funding for the project. The remaining \$250,000.00 of funding was provided for in the Fire District's 2012 annual budget. As of December 31, 2017, the restricted fund balance of this project is \$45,178.63.

At the annual election held on February 16, 2013, the Fire District proposed a capital ballot question to the voters. The voter-approved ballot question authorized the Fire District to acquire two new fire rescue vehicles along with the associated equipment; and to acquire an air bottle refilling station. The Fire District was approved to expend an amount not to exceed \$1,950,000.00 for the foregoing capital projects, and on February 26, 2014, issued general obligation bonds in the amount of \$1,950,000.00 to permanently fund the project. As of December 31, 2017, the restricted fund balance of this project is \$2,994.95.

Lastly, at the annual election held on February 18, 2017 the Fire District proposed a capital ballot question to the voters. The voter-approved ballot question authorized the Fire District to acquire a heavy rescue fire apparatus, conduct renovations on the main street station, and acquire equipment for said renovations. The Fire District was approved to expend an amount not to exceed \$1,275,000 for the foregoing capital projects. This project has not yet been permanently funded; therefore, as of December 31, 2017, the unassigned fund balance is a deficit of \$55,896.70.

As of December 31, 2017, total restricted and unassigned fund balance of the capital projects fund is \$52,340.45 and a deficit of (\$55,896.70), respectively.

Debt service fund - The debt service fund is used to account for and report financial resources that are restricted, committed, or assigned to expend for principal and interest. For the current year, the Fire District expended \$935,000.00 and \$130,788.77, representing the payment of principal and interest, respectively.

Management's Discussion and Analysis For the Year Ended December 31, 2017 (Unaudited)

THE FIRE DISTRICT'S FUNDS (CONT'D)

Budgetary Highlights

General fund - During the months of November and December of the current year, the Fire District modified its general fund budget through budgetary line item transfers approved by the governing body. The adopted and final budgetary basis revenue estimate was \$7,243,364.00.

The adopted and final budgetary basis expenditure appropriation estimate was \$7,747,290.92. The final budget estimate exceeded actual expenditures incurred by \$542,305.04, thus aiding the Fire District in the replenishment of fund balance utilized in previous years' budgets.

CAPITAL ASSET AND DEBT ADMINISTRATION

Capital Assets

The Fire District's net investment in capital assets for its governmental activities as of December 31, 2017 amounts to a historical cost of \$12,716,730.65, or \$3,695,559.75 net of accumulated depreciation (see Table 3). This net investment in capital assets includes equipment and vehicles. The net change in capital assets was attributable to the following:

- the Fire District purchased equipment for a total cost of \$13,470.00;
- the Fire District sold a 2003 GMC Yukon, with a historical cost of \$33,944.00, for \$6,100.00;
- The Fire District sold two 2007 Ford Rangers, with historical costs of \$15,591.00. One was sold for \$7,520.00 and one was sold for \$7,120.00;
- and, depreciation expense for the current year was \$720,786.00.

TABLE 3 CAPITAL ASSETS (NET OF ACCUMULATED DEPRECIATION) AS OF DECEMBER 31,							
		<u>2017</u>		<u>2016</u>			
Land Buildings and Improvements Vehicles Equipment	\$	374,500.00 350,959.86 2,931,799.64 38,300.25	\$	374,500.00 551,690.36 3,436,011.39 40,674.00			
Total	\$	3,695,559.75	\$	4,402,875.75			

Additional information on the Fire District's capital assets can be found in note 5 of the notes to financial statements.

Management's Discussion and Analysis For the Year Ended December 31, 2017 (Unaudited)

CAPITAL ASSET AND DEBT ADMINISTRATION

Debt Administration

General Obligation Bonds. At the end of the current year, the Fire District had total bonds outstanding of \$2,915,000.00. On March 26, 2009, the Fire District issued \$3,500,000.00 of general obligation bonds, dated March 26, 2009, at interest rates varying from 2.250% to 4.625% for the acquisition of fire apparatus, renovations and improvements of existing facilities, and the acquisition of furniture and fixtures for the aforementioned renovations and improvements. The final maturity of these bonds is November 1, 2019.

In addition, on February 26, 2014, the Fire District issued \$1,950,000.00 of general obligation bonds, dated February 26, 2014, at an interest rate of 2.490% for the acquisition of fire vehicles and fire apparatus. The final maturity of these bonds is February 1, 2024.

Refer to supplementary information exhibit I-1, schedule of general obligation bonds, for more detail.

Bond Anticipation Notes. On February 19, 2011, the legal voters of the Fire District authorized the acquisition of fire rescue vehicles and completion of various improvements at the Fire District's facilities in an amount not to exceed \$1,000,000.00. As part of financing the capital project, the Fire District issued, on May 8, 2013, a bond anticipation note for \$750,000.00, at an interest rate of 1.25%. The Fire District's financing arrangement was to renew the bond anticipation note annually for an amount less than the previous year by providing an appropriation in the annual budget to finance the bond anticipation note, which has been, and continues to be, a \$150,000.00 appropriation. The final payment on the bond anticipation note will come due during the year ending December 31, 2018.

Net Pension Liability. The Fire District's annual required contribution to the Public Employees' Retirement System and the Police and Firemen's Retirement System are budgeted and paid on an annual basis. For additional details on the net pension liability, see note 7 to the financial statements.

Compensated Absences. At the end of the current year, the liability for compensated absences was \$611,092.63. Compensated absences are those absences for which employees will be paid, such as vacation, sick leave, and sabbatical leave. Additional information on compensated absences can be found in note 10.

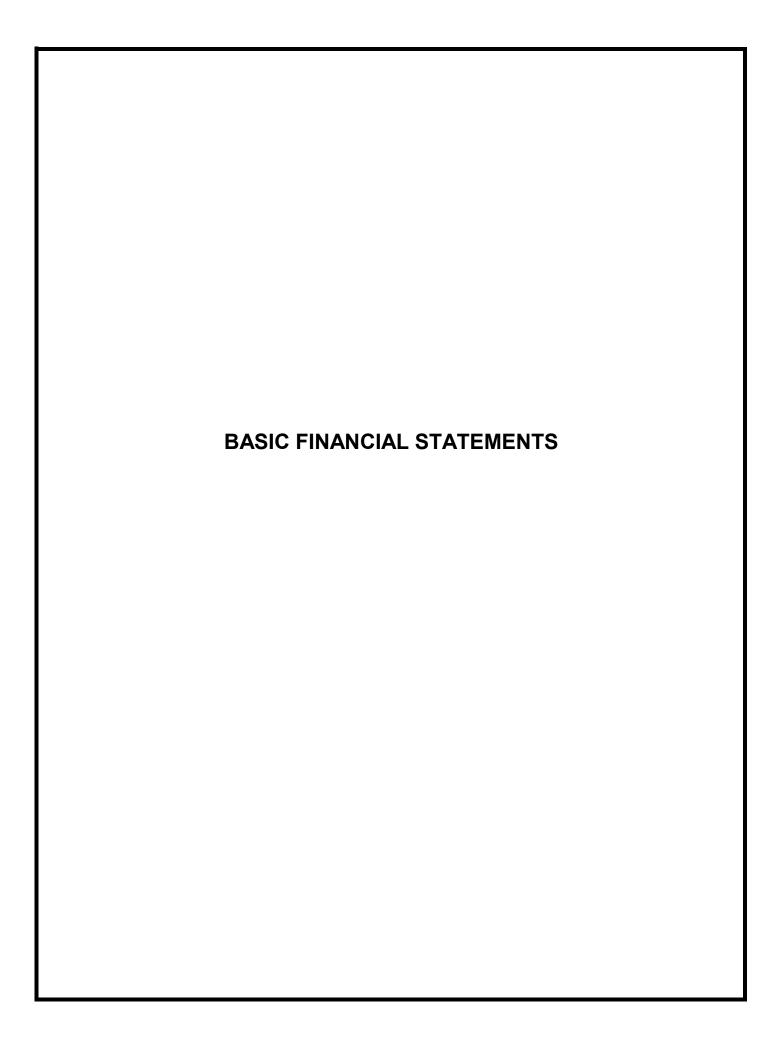
Additional information on the Fire District's debt can be found in note 6 of the notes to financial statements.

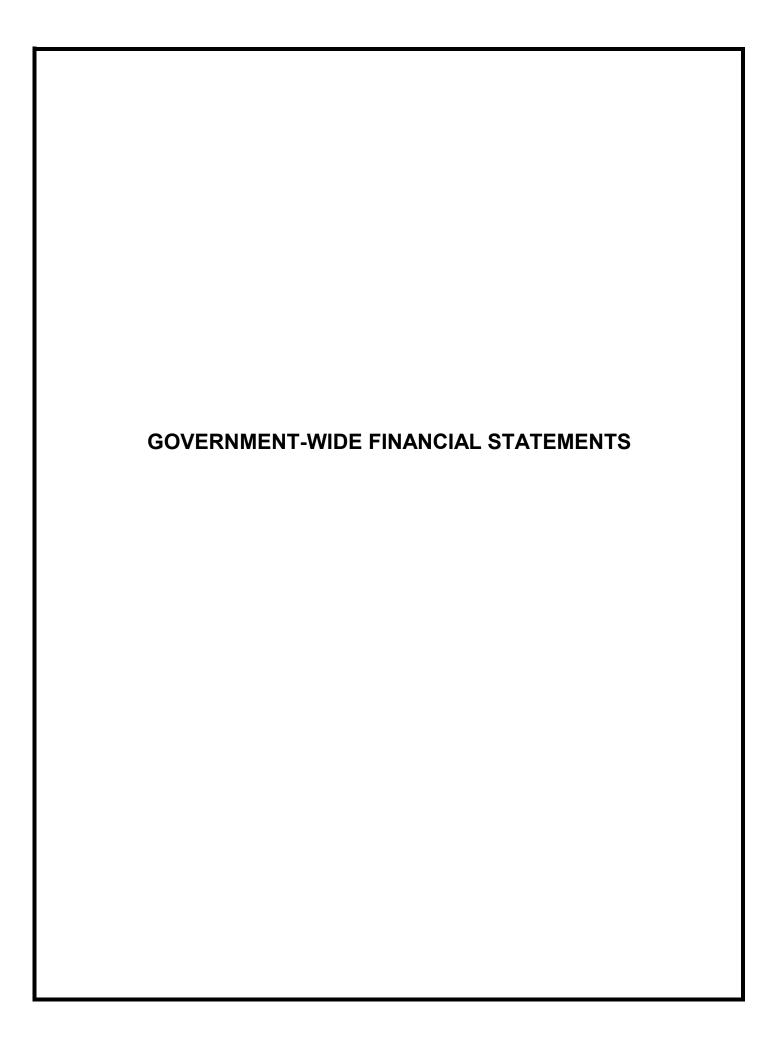
ECONOMIC FACTORS AND NEXT YEAR'S BUDGET

For the 2017 year, the Fire District was able to sustain its budget through property taxes, emergency medical services billings, uniform fire safety act annual registration fees, interest on investments and deposits, and other miscellaneous revenue sources. Approximately eighty-three percent (83%) of total revenue is from property taxes. The 2018 budget was adopted on January 22, 2018 by the Commissioners, and was subsequently approved by the voters at the annual fire district election on February 17, 2018.

CONTACTING THE FIRE DISTRICT'S FINANCIAL MANAGEMENT

This financial report is designed to provide a general overview of the Township of Evesham Fire District No. 1's finances for all those with an interest in the Fire District's finances. Questions concerning any of the information provided in this report or requests for additional financial information should be addressed to Paul E. Thomas, Jr., Business Manager, at the Evesham Township Fire District No. 1, 984 Tuckerton Road, Evesham, New Jersey 08053, or email at pthomas@eveshamfire.org.





39200 Exhibit A-1

TOWNSHIP OF EVESHAM FIRE DISTRICT NO. 1

Statement of Net Position December 31, 2017

ASSETS:	
Cash and Cash Equivalents Accounts Receivable, net Capital Assets, net	\$ 3,764,367.63 153,647.03 3,695,559.75
Total Assets	7,613,574.41
DEFERRED OUTFLOWS OF RESOURCES:	
Related to Pensions	3,465,858.00
LIABILITIES:	
Accounts Payable: Other Pensions Accrued Liabilities: Interest Payable Pensions Noncurrent Liabilities: Due within One Year Due beyond One Year Total Liabilities DEFERRED INFLOWS OF RESOURCES:	88,117.14 894,786.00 27,912.03 447,394.00 1,278,456.85 18,256,902.29 20,993,568.31
Related to Pensions	3,552,193.00
NET POSITION:	
Net Investment in Capital Assets Restricted for: Capital Projects Unrestricted (Deficit)	737,169.06 52,340.45 (14,255,838.41)
Total Net Position (Deficit)	\$ (13,466,328.90)

The accompanying notes to financial statements are an integral part of this statement.

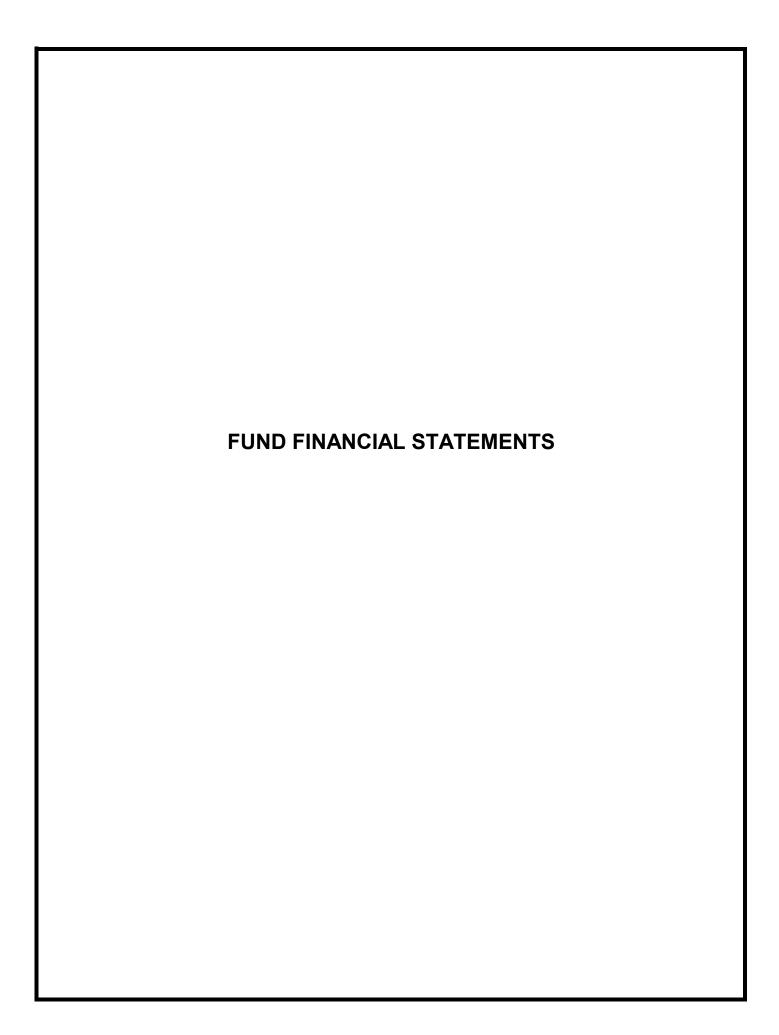
39200 Exhibit A-2

TOWNSHIP OF EVESHAM FIRE DISTRICT NO. 1

Statement of Activities
For the Year Ended December 31, 2017

Expenses: Operating Appropriations:	
Administration	\$ 593,168.88
Cost of Operations and Maintenance	7,528,400.11
Operating Appropriations Offset with Revenues	241,231.73
Interest on Long-Term Debt	118,752.25
Total Program Expenses	8,481,552.97
Program Revenues:	
Charges for Services	1,227,531.38
Operating Grants and Contributions	 221,933.00
Net Program Expenses	 7,032,088.59
General Revenues:	
Property Taxes:	
Levied for General Purposes	6,069,734.23
Levied for Debt Service	1,065,788.77
Investment Earnings	5,301.98
Gain on Sale of Capital Assets	20,740.00
Miscellaneous Income	 37,011.80
Total General Revenues	 7,198,576.78
Change in Net Position	 166,488.19
Net Position (Deficit), January 1	(13,632,817.09)
Net Position (Deficit), December 31	\$ (13,466,328.90)

The accompanying notes to financial statements are an integral part of this statement.



TOWNSHIP OF EVESHAM FIRE DISTRICT NO. 1

Governmental Funds Balance Sheet December 31, 2017

	General <u>Fund</u>	Special Revenue <u>Fund</u>	Capital Projects <u>Fund</u>	Debt Service <u>Fund</u>	(Total Governmental <u>Funds</u>
ASSETS:						
Cash and Cash Equivalents Interfund Accounts Receivable:	\$ 3,764,367.63				\$	3,764,367.63
Capital Projects Fund Accounts Receivable, net	 3,556.25 153,647.03					3,556.25 153,647.03
Total Assets	\$ 3,921,570.91	_	_		\$	3,921,570.91
LIABILITIES AND FUND BALANCES:						
Liabilities: Interfund Accounts Payable: General Fund Accounts Payable Intergovernmental Accounts Payable: State Other	\$ 87,732.71 258.00 126.43		\$ 3,556.25		\$	3,556.25 87,732.71 258.00 126.43
Total Liabilities	 88,117.14		3,556.25			91,673.39
Fund Balances: Restricted Assigned:			52,340.45			52,340.45
Other Purposes Designated for Subsequent Year's Expenditures Unassigned (Deficit)	 17,201.11 954,112.00 2,862,140.66		(55,896.70)			17,201.11 954,112.00 2,806,243.96
Total Fund Balances (Deficit)	 3,833,453.77		(3,556.25)			3,829,897.52
Total Liabilities and Fund Balances	\$ 3,921,570.91					(Continued)

TOWNSHIP OF EVESHAM FIRE DISTRICT NO. 1

Governmental Funds Balance Sheet December 31, 2017

	Total Governmental <u>Funds</u>
Amounts reported for <i>governmental activities</i> in the statement of net position (A-1) are different because:	
Capital assets used in governmental activities are not financial resources and, therefore, are not reported in the funds. The cost of the assets is \$12,716,730.65, and the accumulated depreciation is \$9,021,170.90.	\$ 3,695,559.75
Deferred outflows and deferred inflows related to pensions represent the consumption and acquisition, respectively, of resources that relate to future periods; therefore, such amounts are not reported in the fund financial statements.	(86,335.00)
Accounts payable and accrued expenses related to pensions are not liquidated with current financial resources; therefore, such amounts are not recorded in the fund financial statements.	(1,342,180.00)
Accrued interest payable is not due and payable in the current period and, therefore, is not reported as liabilities in the funds.	(27,912.03)
Long-term liabilities, including bonds payable, bond anticipation notes, compensated absences payable, and pension liability are not due and payable in the current period and, therefore, are not reported as liabilities in the funds.	 (19,535,359.14)
Net position (deficit) of governmental activities	\$ (13,466,328.90)

The accompanying notes to financial statements are an integral part of this statement.

TOWNSHIP OF EVESHAM FIRE DISTRICT NO. 1

Governmental Funds
Statement of Revenues, Expenditures, and Changes in Fund Balances
For the Year Ended December 31, 2017

	General <u>Fund</u>	Special Revenue <u>Fund</u>	Capital Projects <u>Fund</u>	Debt Service <u>Fund</u>	Total Governmental <u>Funds</u>
REVENUES:					
Miscellaneous Anticipated Revenues Operating Grant Revenue Miscellaneous Revenues Offset with Appropriations Amount to be Raised by Taxation to Support the	\$ 970,787.93 15,648.00 262,045.43				\$ 970,787.93 15,648.00 262,045.43
District Budget	6,069,734.23			\$ 1,065,788.77	7,135,523.00
Non-Budgetary Revenues: Other	37,011.80				37,011.80
Total Revenues	7,355,227.39			1,065,788.77	8,421,016.16
EXPENDITURES:					
Operating Appropriations: Administration Cost of Operations and Maintenance Operating Appropriations Offset with Revenues Capital Appropriations	576,152.65 6,380,249.51 235,113.72 13,470.00		\$ 76,267.24		576,152.65 6,456,516.75 235,113.72 13,470.00
Debt Service: Principal Interest and Other Charges				935,000.00 130,788.77	935,000.00 130,788.77
Total Expenditures	7,204,985.88		76,267.24	1,065,788.77	8,347,041.89
Excess (Deficiency) of Revenues over Expenditures	150,241.51	-	(76,267.24)	-	73,974.27

(Continued)

TOWNSHIP OF EVESHAM FIRE DISTRICT NO. 1

Governmental Funds
Statement of Revenues, Expenditures, and Changes in Fund Balances
For the Year Ended December 31, 2017

	General <u>Fund</u>	Special Revenue <u>Fund</u>	Capital Projects <u>Fund</u>	Debt Service <u>Fund</u>	Total Governmental <u>Funds</u>
OTHER FINANCING SOURCES (USES):					
Sale of Capital Assets	\$ 20,740.00				\$ 20,740.00
Total Other Financing Sources (Uses)	20,740.00				20,740.00
Net Change in Fund Balances	170,981.51		\$ (76,267.24)		94,714.27
Fund Balance, January 1	3,662,472.26		72,710.99		3,735,183.25
Fund Balance (Deficit), December 31	\$ 3,833,453.77	<u>-</u>	\$ (3,556.25)		\$ 3,829,897.52

The accompanying notes to financial statements are an integral part of this statement.

TOWNSHIP OF EVESHAM FIRE DISTRICT NO. 1

Reconciliation of the Statement of Revenues, Expenditures, and Changes in Fund Balances of Governmental Funds to the Statement of Activities

For the Year Ended December 31, 2017

Total Net Change in Fund Balances - Governmental Funds

\$ 94,714.27

Amounts reported for *governmental activities* in the statement of activities (A-2) are different because:

Capital outlays are reported in the governmental funds as expenditures. However, in the statement of activities, the cost of those assets is allocated over their estimated useful lives as depreciation expense. This is the amount by which capital outlays exceeded depreciation in the period.

Depreciation Expense Capital Outlays

\$ (720,786.00) 13,470.00

(707,316.00)

Revenue recognized from non-employer special funding situations with pension plans (long-term liability) is not recognized as revenue in the fund financial statements but is recognized as revenue from contributions in the statement of activities.

206,285.00

The issuance of long-term debt (e.g., bonds) provides current financial resources to governmental funds, while the repayment of the principal of long-term debt consumes the current financial resources of governmental funds. Neither transaction, however, has any effect on net position. Also, governmental funds report the effect of premiums, discounts, and similar items when debt is first issued, whereas these amounts are expensed in a systematic and rational manner over the duration of the related debt in the statement of activities. This amount is the net effect of these differences in the treatment of long-term debt and related items.

938,898.16

In the statement of activities, certain operating expenses, (e.g., compensated absences, pension, interest on debt), are measured by the amounts incurred during the year. In the governmental funds, however, expenditures for these items are reported in the amount of financial resources used (paid). When the earned amount exceeds the paid amount, the difference is a reduction in the reconciliation (-); when the paid amount exceeds the earned amount, the difference is an addition to the reconciliation (+).

(366,093.24)

Change in Net Position of Governmental Activities

\$ 166,488.19

The accompanying notes to financial statements are an integral part of this statement.

Notes to Financial Statements
For the Year Ended December 31, 2017

Note 1: SUMMARY OF SIGNIFICANT ACCOUNTING POLICIES

The financial statements of the Township of Evesham Fire District No. 1 (the "Fire District") have been prepared to conform with accounting principles generally accepted in the United States of America ("GAAP") as applied to governmental units. The Governmental Accounting Standards Board ("GASB") is the accepted standard setting body for establishing governmental accounting and financial reporting principles. The following is a summary of the more significant of these policies.

Description of the Financial Reporting Entity

The Fire District is a political subdivision of the Township of Evesham (the "Township"), Burlington County, New Jersey. The Township surrounds the Borough of Mt. Laurel Township, Medford Township, and Camden County. As of the 2010 United States Census, the Township's population was 45,538. The Fire District was formed in May of 1968 through the adoption of a Township ordinance. A board of five commissioners oversees all operations of the Fire District. The length of each commissioner's term is three years with the annual election held the third Saturday of every February.

Fire Districts are governed by N.J.S.A. 40A:14-70 et al. and are organized as a taxing authority charged with the responsibility of providing the resources necessary to provide firefighting and emergency medical services to the residents within its territorial location. The Fire District has three fire companies within its jurisdiction, the Marlton Fire Company No. 1, the Kettle Run Fire Company No. 1, and the Evesham Fire Company No. 1.

The primary criterion for including activities within the Fire District's reporting entity, as set forth in Section 2100 of the Governmental Accounting Standards Board Codification of Governmental Accounting and Financial Reporting Standards, is the degree of oversight responsibility maintained by the Fire District. Oversight responsibility includes financial interdependency, selection of governing authority, designation of management, ability to significantly influence operations and accountability for fiscal matters. The financial statements include all funds of the Fire District over which the Board of Commissioners exercises operating control.

Component Units

In evaluating how to define the Fire District for financial reporting purposes, management has considered all potential component units. The decision to include any potential component units in the financial reporting entity was made by applying the criteria set forth in GASB Statements No. 14, The Financial Reporting Entity, as amended by GASB Statement No. 39, Determining Whether Certain Organizations are Component Units, GASB Statement No. 61, The Financial Reporting Entity: Omnibus - an amendment of GASB Statements No. 14 and No. 34, and GASB Statement No. 80, Blending Requirements for Certain Component Units – an amendment of GASB Statement No. 14. Blended component units, although legally separate entities, are in-substance part of the government's operations. Each discretely presented component unit is reported in a separate column in the government-wide financial statements to emphasize that it is legally separate from the government.

The basic-but not the only-criterion for including a potential component unit within the reporting entity is the governing body's ability to exercise oversight responsibility. The most significant manifestation of this ability is financial interdependency. Other manifestations of the ability to exercise oversight responsibility include, but are not limited to, the selection of governing authority, the designation of management, the ability to significantly influence operations, and accountability for fiscal matters. A second criterion used in evaluating potential component units is the scope of public service. Application of this criterion involves considering whether the activity benefits the government and / or its citizens.

Component Units (Cont'd)

A third criterion used to evaluate potential component units for inclusion or exclusion from the reporting entity is the existence of special financing relationships, regardless of whether the government is able to exercise oversight responsibilities. Finally, the nature and significance of a potential component unit to the primary government could warrant its inclusion within the reporting entity.

Based upon the application of these criteria, the Fire District has no component units.

Government-wide and Fund Financial Statements

The Fire District's basic financial statements consist of government-wide statements, and fund financial statements which provide a more detailed level of financial information.

The government-wide financial statements (i.e., the statement of net position and the statement of activities) report information on all of the nonfiduciary activities of the government. The Fire District's operations consist of governmental activities, which normally are supported by property taxes and intergovernmental revenues. The Fire District has no business-type activities, which rely to a significant extent on fees and charges for support. If the Fire District had business-type activities, such activities would be reported separately from governmental activities.

The statement of activities demonstrates the degree to which the direct expenses of a given function or segment is offset by program revenues. Direct expenses are those that are specifically associated with a service, program, or department and, therefore, clearly identifiable to a particular function. It is the policy of the Fire District to not allocate indirect expenses to functions in the statement of activities. Program revenues include (1) charges to customers or applicants who purchase, use, or directly benefit from goods, services, or privileges provided by a given function or segment and (2) grants and contributions that are restricted to meeting the operational or capital requirements of a particular function or segment. Property taxes and other items not properly included among program revenues are reported instead as general revenues.

In regards to the fund financial statements, the Fire District segregates transactions related to certain functions or activities in separate funds in order to aid financial management and to demonstrate legal compliance. A fund is defined as a fiscal and accounting entity with a self-balancing set of accounts. Fund financial statements report detailed information about the Fire District. The focus of governmental fund financial statements is on major funds rather than reporting funds by type. Each major fund is presented in a single column.

Measurement Focus, Basis of Accounting and Financial Statement Presentation

The government-wide financial statements are reported using the economic resources measurement focus and the accrual basis of accounting. Revenues are recorded when earned and expenses are recorded when a liability is incurred, regardless of the timing of related cash flows. Grants and similar items are recognized as revenue as soon as all eligibility requirements imposed by the provider have been met. Property taxes (ad valorem) are recognized as revenues in the year for which they are levied, as under New Jersey State Statute, a municipality is required to remit to its fire district the entire balance of taxes in the amount voted upon or certified, prior to the end of the fire district year. The Fire District records the entire approved tax levy as revenue (accrued) at the start of the year since the revenue is both measurable and available. The Fire District is entitled to receive moneys under the following established payment schedule: on or before April 1, an amount equaling 21.25% of all moneys assessed; on or before October 1, an amount equaling 25% of all moneys assessed; and on or before December 31, an amount equaling the difference between the total of all moneys so assessed and the total amount of moneys previously paid over.

Measurement Focus, Basis of Accounting and Financial Statement Presentation (Cont'd)

Governmental fund financial statements are reported using the current financial resources measurement focus and the modified accrual basis of accounting. Revenues are recorded when they are deemed both available and measurable. Available means when revenues are collectible within the current period or soon enough thereafter to pay liabilities of the current period. For this purpose, the Fire District considers revenues to be available if they are collected within sixty (60) days of the end of the current year. Measurable means that the amount of revenue can be determined. Expenditures generally are recorded when a liability is incurred, as under accrual accounting. However, debt service expenditures, as well as expenditures related to compensated absences and claims and judgments, are recorded only when payment is due.

Property taxes, reimbursable-type grants, and interest associated with the current year are all considered to be susceptible to accrual and so have been recognized as revenues of the current year. All other revenue items are considered to be measurable and available only when cash is received by the Fire District.

The Fire District reports the following major governmental funds:

General Fund - The general fund is the primary operating fund of the Fire District. It is used to account for all financial resources except those required to be accounted for in another fund. The acquisition of certain capital assets, such as firefighting apparatus and equipment, is accounted for in the general fund when it is responsible for the financing of such expenditures.

Special Revenue Fund - The special revenue fund is used to account for and report the proceeds of specific revenue sources that are restricted or committed to expenditures for specified purposes other than debt service or capital projects.

Capital Projects Fund - The capital projects fund is used to account for and report financial resources that are restricted, committed, or assigned to expenditures for capital outlays, including the acquisition or construction of capital facilities and other capital assets. The financial resources are derived from temporary notes and general obligation bonds which are specifically authorized by the voters as a separate question on the ballot either during the annual election or at a special election.

Debt Service Fund - The debt service fund is used to account for and report financial resources that are restricted, committed, or assigned to expenditures for principal and interest.

As a general rule, the effect of interfund activity has been eliminated from the government-wide financial statements.

Amounts reported as program revenues include (1) charges to customers or applicants for goods, services, or privileges provided, (2) operating grants and contributions, and (3) capital grants and contributions. Internally dedicated resources are reported as general revenues rather than as program revenues. Likewise, general revenues include all property taxes.

Budgets / Budgetary Control

The Fire District must adopt an annual budget in accordance with N.J.S.A. 40A:14-78.1 et al. The fire commissioners must introduce and approve the annual budget not later than sixty days prior to the annual election. At introduction, the commissioners shall fix the time and place for a public hearing on the budget and must advertise the time and place at least ten days prior to the hearing in a newspaper having substantial circulation in the Fire District. The public hearing must not be held less than twenty-eight days after the date the budget was introduced. After the hearing has been held, the fire commissioners may, by majority vote, adopt the budget.

Budgets / Budgetary Control (Cont'd)

Amendments may be made to the Fire District budget in accordance with N.J.S.A. 40A:14-78.3. The budget may not be amended subsequent to its final adoption and approval, except for provisions allowed by N.J.S.A. 40A:14-78.5.

Subsequent to the adoption of the Fire District budget, the amount of money to be raised by taxation in support of the Fire District budget must appear on the ballot for the annual election for approval of the legal voters.

Formal budgetary integration into the accounting system is employed as a management control device during the year. For governmental funds, there are no substantial differences between the budgetary basis of accounting and generally accepted accounting principles. Encumbrance accounting is also employed as an extension of formal budgetary integration in the governmental fund types. Unencumbered appropriations lapse at year-end.

The accounting records of the special revenue fund are maintained on the budgetary basis. The budgetary basis differs from GAAP in that the budgetary basis recognizes encumbrances as expenditures and also recognizes the related revenues, whereas the GAAP basis does not. Sufficient supplemental records are maintained to allow for the presentation of GAAP basis financial reports.

The budget, as detailed on exhibit C-1 and exhibit I-3, includes all amendments and modifications to the adopted budget as approved by the Board of Commissioners.

Exhibit C-3 presents a reconciliation of the general fund revenues and special revenue fund revenues and expenditures from the budgetary basis of accounting as presented in the general fund budgetary comparison schedule, to the GAAP basis of accounting as presented in the statement of revenues, expenditures and changes in fund balances governmental funds. Note that the Fire District does not report encumbrances outstanding at year end as expenditures in the general fund since the general fund budget follows modified accrual basis of accounting.

Encumbrances

Encumbrance accounting, under which purchase orders, contracts, and other commitments for the expenditure of funds are recorded to assign a portion of the applicable appropriation, is utilized for budgetary control purposes. Encumbrances are a component of fund balance at year-end as they do not constitute expenditures or liabilities, but rather commitments related to unperformed contracts for goods and services. Open encumbrances in the governmental funds, other than the special revenue fund, which have not been previously restricted, committed, or assigned, should be included within committed or assigned fund balance, as appropriate.

Open encumbrances in the special revenue fund, however, for which the Fire District has received advances of grant awards, are reflected on the balance sheet as unearned revenues at year-end.

The encumbered appropriation authority carries over into the next year. An entry will be made at the beginning of the next year to increase the appropriation reflected in the certified budget by the outstanding encumbrance amount as of the current year end.

Cash, Cash Equivalents and Investments

Cash and cash equivalents, for all funds, include petty cash, change funds, cash in banks and all highly liquid investments with a maturity of three months or less at the time of purchase and are stated at cost plus accrued interest. Certificates of deposit with maturities of one year or less when purchased are stated at cost. All other investments are stated at fair value.

Cash, Cash Equivalents and Investments (Cont'd)

New Jersey fire districts are limited as to the types of investments and types of financial institutions they may invest in. N.J.S.A. 40A:5-15.1 provides a list of permissible investments that may be purchased by New Jersey fire districts.

N.J.S.A. 17:9-41 et seq. establishes the requirements for the security of deposits of governmental units. The statute requires that no governmental unit shall deposit public funds in a public depository unless such funds are secured in accordance with the Governmental Unit Deposit Protection Act ("GUDPA"), a multiple financial institutional collateral pool, which was enacted in 1970 to protect governmental units from a loss of funds on deposit with a failed banking institution in New Jersey. Public depositories include State or federally chartered banks, savings banks or associations located in or having a branch office in the State of New Jersey, the deposits of which are federally insured. All public depositories must pledge collateral, having a market value at least equal to five percent of the average daily balance of collected public funds, to secure the deposits of governmental units. If a public depository fails, the collateral it has pledged, plus the collateral of all other public depositories, is available to pay the amount of their deposits to the governmental units.

Inventories

Inventories are valued at cost, which approximates market. The costs are determined on a first-in, first-out method.

The cost of inventories in the governmental fund financial statements is recorded as expenditures when purchased rather than when consumed.

Inventories recorded on the government-wide financial statements are recorded as expenses when consumed rather than when purchased. The Fire District did not have any significant inventory for the year ended December 31, 2017.

Prepaid Expenses

Prepaid expenses recorded on the government-wide financial statements represent payments made to vendors for services that will benefit periods beyond December 31, 2017. The Fire District had no prepaid expenses for the year ended December 31, 2017.

In the governmental fund financial statements, however, payments for prepaid items are fully recognized as expenditures in the year of payment. No asset for the prepayment is created, and no expenditure allocation to future accounting periods is required (non-allocation method). This is consistent with the basic governmental concept that only expendable financial resources are reported by a specific fund.

Short-Term Interfund Receivables / Payables

Short-term interfund receivables / payables (internal balances) represent amounts that are owed, other than charges for goods or services rendered to / from a particular fund within the Fire District, and that are due within one year. Such balances are eliminated in the statement of net position to minimize the grossing up of internal balances.

Capital Assets

Capital assets represent the cumulative amount of capital assets owned by the Fire District. Purchased capital assets are recorded as expenditures in the governmental fund financial statements and are capitalized at cost on the government-wide statement of net position. In the case of gifts or contributions, such capital assets are recorded at acquisition value at the time received.

Capital Assets (Cont'd)

The Fire District's capitalization threshold is \$5,000.00. Other costs incurred for repairs and maintenance is expensed as incurred. All reported capital assets, except land and construction in progress, are depreciated. Depreciation is computed using the straight-line method over the following estimated useful lives:

<u>Description</u>	Estimated Lives
Buildings and Improvements	10 - 20 Years
Vehicles	5 - 20 Years
Equipment	5 Years
Office Equipment	5 Years
Computer Equipment	5 Years
- 1 1 1	

The Fire District does not possess any infrastructure assets.

Deferred Outflows and Deferred Inflows of Resources

The statement of net position reports separate sections for deferred outflows of resources and deferred inflows of resources. Deferred outflows of resources, reported after total assets, represents a reduction of net position that applies to a future period(s) and will be recognized as an outflow of resources (expense) at that time. Deferred inflows of resources, reported after total liabilities, represents an acquisition of net position that applies to a future period(s) and will be recognized as an inflow of resources (revenue) at that time.

Transactions are classified as deferred outflows of resources and deferred inflows of resources only when specifically prescribed by the Governmental Accounting Standards Board (GASB) standards. The Fire District is required to report the following as deferred outflows of resources and deferred inflows of resources:

Defined Benefit Pension Plans - The difference between expected (actuarial) and actual experience, changes in actuarial assumptions, net difference between projected (actuarial) and actual earnings on pension plan investments, changes in the Fire District's proportion of expenses and liabilities to the pension as a whole, differences between the Fire District's pension contribution and its proportionate share of contributions, and the Fire District's pension contributions subsequent to the pension valuation measurement date.

Unearned Revenue

Unearned revenue arises when assets are recognized before revenue recognition criteria have been satisfied and is recorded as a liability until the revenue is both measurable and the Fire District is eligible to realize the revenue.

Compensated Absences

Compensated absences are payments to employees for accumulated time such as paid vacation, paid holidays, sick pay, and sabbatical leave. A liability for compensated absences that is attributable to services already rendered, and that are not contingent on a specific event that is outside the control of the Fire District and its employees, is accrued as the employees earn the rights to the benefits. Compensated absences that relate to future services, or that are contingent on a specific event that is outside the control of the Fire District and its employees, are accounted for in the period in which such services are rendered or in which such events take place.

Compensated Absences (Cont'd)

The Fire District uses the vesting method to calculate the compensated absences amount. The entire compensated absence liability, including the employer's share of applicable taxes, is reported on the government-wide financial statements. The current portion is the amount estimated to be used in the following year. Expenditures are recognized in the governmental funds as payments come due each period, for example, as a result of employee resignations and retirements. Compensated absences not recorded at the fund level represent a reconciling item between the fund level and government-wide presentations.

Accrued Liabilities and Long-Term Obligations

All payables, accrued liabilities, and long-term obligations are reported in the government-wide financial statements. In general, governmental fund payables and accrued liabilities that, once incurred, are paid in a timely manner, and in full from current financial resources, are reported as obligations of the funds. However, claims and judgments, compensated absences, special termination benefits, and contractually required pension contributions that will be paid from governmental funds, are reported as a liability in the fund financial statements only to the extent that they are normally expected to be paid with expendable available financial resources. Bonds are recognized as a liability on the governmental fund financial statements when due.

Pensions

For purposes of measuring the net pension liability, deferred outflows of resources and deferred inflows of resources related to pensions, and pension expense, information about the fiduciary net position of the Public Employees' Retirement System ("PERS") and Police and Firemen's Retirement System ("PFRS") and additions to/deductions from PERS' and PFRS' fiduciary net position have been determined on the same basis as they are reported by the plans. For this purpose, benefit payments (including refunds of employee contributions) are recognized when due and payable in accordance with the benefit terms. Investments are reported at fair value.

Bond Discounts / Premiums

Bond discounts / premiums arising from the issuance of long-term debt (bonds) are amortized over the life of the bonds, in systematic and rational method, as a component of interest expense. Bond discounts / premiums are presented as an adjustment of the face amount of the bonds on the government-wide statement of net position.

Net Position

Net position represents the difference between the summation of assets and deferred outflows of resources, and the summation of liabilities and deferred inflows of resources. Net position is classified into the following three components:

Net Investment in Capital Assets - This component represents capital assets, net of accumulated depreciation, net of outstanding balances of borrowings used for the acquisition, construction, or improvement of those assets.

Restricted - Net position is reported as restricted when there are limitations imposed on their use either through the enabling legislation adopted by the Fire District or through external restrictions imposed by creditors, grantors or laws or regulations of other governments.

Unrestricted - Net position is reported as unrestricted when it does not meet the criteria of the other two components of net position.

Net Position (Cont'd)

The Fire District applies restricted resources when an expense is incurred for purposes for which both restricted and unrestricted net position is available.

Fund Balance

The Fire District reports fund balance in classifications that comprise a hierarchy based primarily on the extent to which the Fire District is bound to honor constraints on the specific purposes for which amounts in those funds can be spent. The Fire District's classifications, and policies for determining such classifications, are as follows:

Nonspendable - The nonspendable fund balance classification includes amounts that cannot be spent because they are either not in spendable form or are legally or contractually required to be maintained intact. The "not in spendable form" criterion includes items that are not expected to be converted to cash, such as inventories and prepaid amounts.

Restricted - The restricted fund balance classification includes amounts that are restricted to specific purposes. Such restrictions, or constraints, are placed on the use of resources either by being (1) externally imposed by creditors, grantors, contributors, or laws or regulations of other governments; or (2) imposed by law through constitutional provisions or enabling legislation.

Committed - The committed fund balance classification includes amounts that can only be used for specific purposes pursuant to constraints imposed by formal action of the Fire District's highest level of decision-making authority, which, for the Fire District, is the Board of Fire Commissioners. Such formal action consists of an affirmative vote by the Board of Fire Commissioners, memorialized by the adoption of a resolution. Once committed, amounts cannot be used for any other purpose unless the Board of Fire Commissioners removes, or changes, the specified use by taking the same type of action (resolution) it employed to previously commit those amounts.

Assigned - The assigned fund balance classification includes amounts that are constrained by the Fire District's *intent* to be used for specific purposes, but are neither restricted nor committed. *Intent* is expressed by either the Board of Fire Commissioners or by the Business Manager, to which the Board of Fire Commissioners has delegated the authority to assign amounts to be used for specific purposes. Such authority of the Business Manager is established by way of a formal job description for the position, approved by the Board of Fire Commissioners.

Unassigned - The unassigned fund balance classification is the residual classification for the general fund. This classification represents fund balance that has not been assigned to other funds and that has not been restricted, committed, or assigned to specific purposes within the general fund. The general fund is the only fund that reports a positive unassigned fund balance amount. In other governmental funds, if expenditures incurred for specific purposes exceed the amounts restricted, committed, or assigned to those purposes, it may be necessary to report a negative unassigned fund balance.

When expenditures are incurred for purposes for which both restricted and unrestricted fund balances are available, it is the policy of the Fire District to spend restricted fund balances first. Moreover, when expenditures are incurred for purposes for which amounts in any of the unrestricted fund balance classifications can be used, it is the policy of the Fire District to spend fund balances, if appropriate, in the following order: committed, assigned, and then unassigned.

Note 1: SUMMARY OF SIGNIFICANT ACCOUNTING POLICIES (CONT'D)

Interfund Activity

Interfund receivables and payables that arise from transactions between funds are recorded by all funds affected by such transactions in the period in which the transaction is executed. Flows of cash or goods from one fund to another without a requirement for repayment are reported as interfund transfers. Interfund transfers are reported as other financing sources / uses in governmental funds. Reimbursements from funds responsible for particular expenditures / expenses to the funds that initially paid for them are not presented on the financial statements.

Accounting Estimates

The preparation of financial statements in conformity with accounting principles generally accepted in the United States of America requires management to make estimates and assumptions that affect the amounts reported in the financial statements and accompanying notes. Actual results may differ from those estimates.

Impact of Recently Issued Accounting Principles

Recently Issued and Adopted Accounting Pronouncements

The Fire District implemented the following GASB Statements for the year ended December 31, 2017:

Statement No. 80, Blending Requirements for Certain Component Units an amendment of GASB Statement No. 14. This Statement amends the blending requirements for the financial statement presentation of component units of all state and local governments. The additional criterion requires blending of a component unit incorporated as a not-for-profit corporation in which the primary government is the sole corporate member. The additional criterion does not apply to component units included in the financial reporting entity pursuant to the provisions of Statement No. 39, Determining Whether Certain Organizations Are Component Units. The adoption of this Statement had no impact on the basic financial statements of the Fire District.

Statement No. 82, Pension Issues and amendment of GASB Statements No. 67, No. 68, and No. 73. This Statement addresses issues regarding (1) the presentation of payroll-related measures in required supplementary information, (2) the selection of assumptions and the treatment of deviations from the guidance in an Actuarial Standard of Practice for financial reporting purposes, and (3) the classification of payments made by employers to satisfy employee (plan member) contribution requirements. The adoption of this Statement had no impact on the basic financial statements of the Fire District.

Recently Issued Accounting Pronouncements

The GASB has issued the following Statements during the year ended December 31, 2017 that will become effective for the Fire District in future years as shown below:

Statement No. 85, *Omnibus 2017*. The primary objective of this Statement is to address practice issues that have been identified during implementation and application of certain GASB Statements. This Statement addresses a variety of topics including issues related to blending component units, goodwill, fair value measurement and application, and postemployment benefits (pensions and other postemployment benefits [OPEB]). The Statement will become effective for the Fire District in the year ending December 31, 2019. Management is currently evaluating whether or not this Statement will have an impact on the basic financial statements of the Fire District.

Note 2: CASH AND CASH EQUIVALENTS

<u>Custodial Credit Risk Related to Deposits</u> - Custodial credit risk is the risk that, in the event of a bank failure, the Fire District's deposits might not be recovered. Although the Fire District does not have a formal policy regarding custodial credit risk, N.J.S.A. 17:9-41 et seq. requires that governmental units shall deposit public funds in public depositories protected from loss under the provisions of the Governmental Unit Deposit Protection Act ("GUDPA"). Under the Act, the first \$250,000.00 of governmental deposits in each insured depository is protected by the Federal Deposit Insurance Corporation ("FDIC"). Public funds owned by the Fire District in excess of FDIC insured amounts are protected by GUDPA. However, GUDPA does not protect intermingled agency funds such as salary withholdings or funds that may pass to the Fire District relative to the happening of a future condition. Such funds are classified as uninsured and uncollateralized.

As of December 31, 2017, the Fire District's bank balances of \$4,343,474.80, \$250,341.68 was insured under FDIC and the remaining balance of \$4,093,133.12 was insured under GUDPA.

Note 3: PROPERTY TAX LEVIES

Following is a tabulation of Fire District assessed valuations, tax levies, and property tax rates per \$100.00 of assessed valuations for the current and preceding four years:

<u>Year</u>	Assessed Valuation	Total <u>Tax Levy</u>	Γax Rate
2017	\$ 5,213,149,378.00	\$ 7,135,523.00	\$.137
2016	5,217,827,831.00	7,234,524.00	.139
2015	5,221,728,920.00	7,174,263.00	.138
2014	5,196,459,478.00	7,114,035.00	.137
2013	5,237,070,694.00	6,886,165.00	.132

Note 4: ACCOUNTS RECEIVABLE

Accounts receivable at December 31, 2017 consisted of amounts owed from emergency medical service billings and are reported in the Fire District's individual major funds, in the aggregate, is as follows:

0----------

		iovernmental Fund Types	
	General <u>Fund</u>		Total Government - <u>Wide</u>
Emergency Medical Services Less: Allowance for Doubtful Accounts	\$	557,894.87 (404,247.84)	\$ 557,894.87 (404,247.84)
Total	\$	153,647.03	\$ 153,647.03

Note 5: CAPITAL ASSETS

Capital asset activity for the year ended December 31, 2017 is as follows:

	Balance <u>Jan. 1, 2017</u>	Increases	<u>Decreases</u>	Balance Dec. 31, 2017
Capital Assets that are not being Depreciated: Land	\$ 374,500.00			\$ 374,500.00
Total Capital Assets not being Depreciated	374,500.00			374,500.00
Capital Assets that are being Depreciated: Buildings and Improvements Vehicles Equipment Office Equipment Computer Equipment	5,759,811.36 6,188,278.88 265,024.66 6,990.00 180,047.00	\$ 13,470.00	\$ (65,126.00) (6,265.25)	5,759,811.36 6,123,152.88 272,229.41 6,990.00 180,047.00
Total Capital Assets being Depreciated	12,400,151.90	13,470.00	(71,391.25)	12,342,230.65
Total Capital Assets, Cost	12,774,651.90	13,470.00	(71,391.25)	12,716,730.65
Less Accumulated Depreciation for: Buildings and Improvements Vehicles Equipment Office Equipment Computer Equipment	(5,208,121.00) (2,752,267.49) (224,350.66) (6,990.00) (180,047.00)	(504,211.75) (15,843.75)	65,126.00 6,265.25	(5,408,851.50) (3,191,353.24) (233,929.16) (6,990.00) (180,047.00)
Total Accumulated Depreciation	(8,371,776.15)	(720,786.00)	71,391.25	(9,021,170.90)
Total Capital Assets being Depreciated, Net of Accumulated Depreciation	4,028,375.75	(707,316.00)		3,321,059.75
Capital Assets, Net	\$ 4,402,875.75	\$ (707,316.00)		\$ 3,695,559.75

^{*} Depreciation expense was charged to functions / programs of the Fire District as follows:

Cost of Operations and Maintenance

\$ (720,786.00)

Note 6: LONG-TERM LIABILITIES

During the year ended December 31, 2017, the following changes occurred in long-term obligations for governmental activities:

	Balance <u>Jan. 1, 2017</u>	Additions	<u>Deductions</u>	Balance <u>Dec. 31, 2017</u>	Due within One Year
Bonds Payable: General Obligation Bonds Unamortized Premiums	\$ 3,700,000.00		\$ (785,000.00)		\$ 815,000.00
Total Bonds Payable	11,369.67 3,711,369.67		(3,898.16)		815,000.00
Other Liabilities: Bond Anticipation Notes	300.000.00		(150,000.00)	150.000.00	150.000.00
Compensated Absences Net Pension Liability	583,406.03 20,665,428.00	\$ 49,724.27 5,104,200.00	(22,037.67) (9,917,833.00)	611,092.63	313,456.85
Total Other Liabilities	21,548,834.03	5,153,924.27	(10,089,870.67)	16,612,887.63	463,456.85
Governmental Activities Long-Term Liabilities	\$ 25,260,203.70	\$ 5,153,924.27	\$ (10,878,768.83)	\$ 19,535,359.14	\$ 1,278,456.85

<u>General Obligation Bonds</u> - Bonds and loans are authorized in accordance with State law by the voters of the Fire District through referendums. All bonds are retired in serial installments within the statutory period of usefulness. All bonds issued by the Fire District are to be paid from property taxes. The Fire District budgets for the liquidation of its general obligation bonds in the debt service fund. As of December 31, 2017, the Fire District had the following outstanding fire district bonds:

On March 26, 2009, the Fire District issued \$3,500,000.00 of general obligation bonds, dated March 26, 2009, at interest rates varying from 2.250% to 4.625% for the acquisition of fire apparatus, renovations and improvements of existing facilities, and the acquisition of furniture and fixtures for the aforementioned renovations and improvements. The final maturity of these bonds is November 1, 2019.

Lastly, on February 26, 2014, the Fire District issued \$1,950,000.00 of general obligation bonds, dated February 26, 2014, at an interest rate of 2.490% for the acquisition of fire vehicles and fire apparatus. The final maturity of these bonds is February 1, 2024.

Principal and interest due on the fire district bonds outstanding is as follows:

Year Ending <u>Dec. 31,</u>	<u>Principal</u>	Interest	<u>Total</u>
2018	\$ 815,000.00	\$ 99,858.76	\$ 914,858.76
2019	850,000.00	65,367.50	915,367.50
2020	250,000.00	28,012.50	278,012.50
2021	250,000.00	21,787.50	271,787.50
2022	250,000.00	15,562.50	265,562.50
2023-2024	 500,000.00	12,450.00	 512,450.00
Total	\$ 2,915,000.00	\$ 243,038.76	\$ 3,158,038.76

Note 6: LONG-TERM LIABILITIES (CONT'D)

Bonds Authorized but not Issued - On February 18, 2017, the legal voters of the Fire District authorized the acquisition of fire rescue vehicles and completion of various improvements at the Fire District's facilities in an amount not to exceed \$1,275,000.00. As part of financing the capital project, the Fire District included a capital appropriation in the 2018 adopted budget in the amount of \$275,000.00.

Bond Anticipation Notes - On February 19, 2011, the legal voters of the Fire District authorized the acquisition of fire rescue vehicles and completion of various improvements at the Fire District's facilities in an amount not to exceed \$1,000,000.00. As part of financing the capital project, the Fire District issued, on May 8, 2013, a bond anticipation note for \$750,000.00, at an interest rate of 1.25%. The Fire District's financing arrangement was to renew the bond anticipation note annually for an amount less than the previous year by providing an appropriation in the annual budget to finance the bond anticipation note, which has been, and continues to be, a \$150,000.00 appropriation. The final payment on the bond anticipation note will come due during the year ending December 31, 2018.

<u>Compensated Absences</u> - Compensated absences will be paid from the fund from which the employees' salaries are paid. Refer to note 10 for a description of the Fire District's policy.

Net Pension Liability - For details on the net pension liability, refer to note 7. The Fire District's annual required contribution to the Public Employees' Retirement System and the Police and Firemen's Retirement System is budgeted and paid from the general fund on an annual basis.

Note 7: PENSION PLANS

A substantial number of the Fire District's employees participate in one of the following defined benefit pension plans: the Public Employees' Retirement System ("PERS") and the Police and Firemen's Retirement System ("PFRS"), which are administered by the New Jersey Division of Pensions and Benefits. Each plan has a Board of Trustees that is primarily responsible for its administration. The Division issues a publicly available financial report that includes financial statements and required supplementary information. That report may be obtained by writing to:

State of New Jersey
Division of Pensions and Benefits
P.O. Box 295
Trenton, New Jersey 08625-0295
http://www.state.nj.us/treasury/pensions/financial-reports.shtml

General Information about the Pension Plans

Plan Descriptions

Public Employees' Retirement System - The Public Employees' Retirement System is a cost-sharing multiple-employer defined benefit pension plan which was established as of January 1, 1955, under the provisions of N.J.S.A. 43:15A. The PERS' designated purpose is to provide retirement, death, disability and medical benefits to certain qualified members. Membership in the PERS is mandatory for substantially all full-time employees of the Fire District, provided the employee is not required to be a member of another state-administered retirement system or other state pensions fund or local jurisdiction's pension fund. The PERS' Board of Trustees is primarily responsible for the administration of the PERS.

Police and Firemen's Retirement System - The Police and Firemen's Retirement System is a cost-sharing multiple-employer defined benefit pension plan which was established as of July 1, 1944, under the provisions of N.J.S.A. 43:16A. The PFRS' designated purpose is to provide retirement, death, disability and medical benefits to certain qualified members. Membership in the PFRS is mandatory for substantially all full-time police and firemen of the Fire District. The PFRS' Board of Trustees is primarily responsible for the administration of the PFRS.

General Information about the Pension Plans (Cont'd)

Vesting and Benefit Provisions

Public Employees' Retirement System - The vesting and benefit provisions are set by N.J.S.A. 43:15A and 43:3B. The PERS provides retirement, death and disability benefits. All benefits vest after ten years of service, except for medical benefits, which vest after 25 years of service or under the disability provisions of the PERS.

The following represents the membership tiers for PERS:

Tier Definition

- 1 Members who were enrolled prior to July 1, 2007
- 2 Members who were eligible to enroll on or after July 1, 2007 and prior to November 2, 2008
- 3 Members who were eligible to enroll on or after November 2, 2008 and prior to May 21, 2010
- 4 Members who were eligible to enroll after May 21, 2010 and prior to June 28, 2011
- 5 Members who were eligible to enroll on or after June 28, 2011

Service retirement benefits of 1/55th of final average salary for each year of service credit is available to tiers 1 and 2 members upon reaching age 60 and to tier 3 members upon reaching age 62. Service retirement benefits of 1/60th of final average salary for each year of service credit is available to tier 4 members upon reaching age 62 and tier 5 members upon reaching age 65. Early retirement benefits are available to tiers 1 and 2 members before reaching age 60, tiers 3 and 4 before age 62 with 25 or more years of service credit and tier 5 with 30 or more years of service credit before age 65. Benefits are reduced by a fraction of a percent for each month that a member retires prior to the age at which a member can receive full early retirement benefits in accordance with their respective tier. Tier 1 members can receive an unreduced benefit from age 55 to age 60 if they have at least 25 years of service. Deferred retirement is available to members who have at least 10 years of service credit and have not reached the service retirement age for the respective tier.

Police and Firemen's Retirement System - The vesting and benefit provisions are set by N.J.S.A. 43:16A. The PFRS provides retirement, death and disability benefits. All benefits vest after 10 years of service, except disability benefits, which vest after four years of service.

The following represents the membership tiers for PFRS:

Tier Definition

- 1 Members who were enrolled prior to May 22, 2010
- 2 Members who were eligible to enroll on or after May 22, 2010 and prior to June 28, 2011
- 3 Members who were eligible to enroll on or after June 28, 2011

Service retirement benefits are available at age 55 and are generally determined to be 2% of final compensation for each year of creditable service up to 30 years plus 1% for each year of service in excess of 30 years. Members may seek special retirement after achieving 25 years of creditable service, in which benefits would equal 65% (tiers 1 and 2 members) and 60% (tier 3 members) of final compensation plus 1% for each year of creditable service over 25 years but not to exceed 30 years. Members may elect deferred retirement benefits after achieving ten years of service, in which case benefits would begin at age 55 equal to 2% of final compensation for each year of service.

General Information about the Pension Plans (Cont'd)

Contributions

Public Employees' Retirement System - The contribution policy is set by N.J.S.A. 43:15A and requires contributions by active members and contributing employers. Members contribute at a uniform rate. Pursuant to the provisions of Chapter 78, P.L. 2011, the active member contribution rate increased from 5.5% of annual compensation to 6.5% plus an additional 1% phased-in over 7 years beginning in July 2012. The member contribution rate was 7.20% in State fiscal year 2017. The phase-in of the additional incremental member contribution rate takes place in July of each subsequent State fiscal year. The rate for members who are eligible for the Prosecutors Part of PERS (Chapter 366, P.L. 2001) was 10% in State fiscal year 2017. Employers' contribution are based on an actuarially determined amount, which includes the normal cost and unfunded accrued liability.

The Fire District's contractually required contribution rate for the year ended December 31, 2017 was 15.21% of the Fire District's covered payroll. This amount was actuarially determined as the amount that, when combined with employee contributions, is expected to finance the costs of benefits earned by employees during the year, including an additional amount to finance any unfunded accrued liability.

Based on the most recent PERS measurement date of June 30, 2017, the Fire District's contractually required contribution to the pension plan for the year ended December 31, 2017 is \$31,669.00, and is payable by April 1, 2018. Based on the PERS measurement date of June 30, 2016, the Fire District's contractually required contribution to the pension plan for the year ended December 31, 2016 was \$30,162.00, which was paid on April 1, 2017. Employee contributions to the Plan during the year ended December 31, 2017 were \$15,659.85.

Police and Firemen's Retirement System - The contribution policy is set by N.J.S.A. 43:16A and requires contributions by active members and contributing employers. Pursuant to the provisions of Chapter 78, P.L. 2011, the active member contribution rate was 10% in State fiscal year 2017. Employers' contributions are based on an actuarially determined amount, which includes the normal cost and unfunded accrued liability.

Special Funding Situation Component - Under N.J.S.A. 43:16A-15, local participating employers are responsible for their own contributions based on actuarially determined amounts, except where legislation was passed which legally obligated the State if certain circumstances occurred. The legislation which legally obligates the State is as follows: Chapter 8, P.L. 2000, Chapter 318, P.L. 2001, Chapter 86, P.L. 2001, Chapter 511, P.L. 1991, Chapter 109, P.L. 1979, Chapter 247, P.L. 1993 and Chapter 201, P.L. 2001. The amounts contributed on behalf of the local participating employers under this legislation is considered to be a *special funding situation* as defined by GASB Statement No. 68, and the State is treated as a nonemployer contributing entity. Since the local participating employers do not contribute under this legislation directly to the Plan (except for employer specific financed amounts), there is no net pension liability or deferred outflows or inflows to record in the government-wide financial statements or to disclose in the notes to the financial statements of the local participating employer related to this legislation.

The Fire District's contractually required contribution rate for the year ended December 31, 2017 was 26.31% of the Fire District's covered payroll. This amount was actuarially determined as the amount that, when combined with employee contributions, is expected to finance the costs of benefits earned by employees during the year, with an additional amount to finance any unfunded accrued liability.

General Information about the Pension Plans (Cont'd)

Contributions (Cont'd)

Police and Firemen's Retirement System (Cont'd) - Based on the most recent PFRS measurement date of June 30, 2017, the Fire District's contractually required contribution to the pension plan for the year ended December 31, 2017 is \$863,117.00, and is payable by April 1, 2018. Based on the PFRS measurement date of June 30, 2016, the Fire District's contractually required contribution to the pension plan for the year ended December 31, 2016 was \$839,128.00, which was paid on April 1, 2017. Employee contributions to the Plan during the year ended December 31, 2017 were \$330,158.60.

The amount of contractually required contribution for the State of New Jersey's proportionate share, associated with the Fire District, for the year ended December 31, 2017 was 2.57% of the Fire District's covered payroll.

Based on the most recent PFRS measurement date of June 30, 2017, the State's contractually required contribution, on-behalf of the Fire District, to the pension plan for the year ended December 31, 2017 is \$84,327.00, and is payable by April 1, 2018. Based on the PFRS measurement date of June 30, 2016, the State's contractually required contribution, on-behalf of the Fire District, to the pension plan for the year ended December 31, 2016 was \$63,259.00, which was paid on April 1, 2017.

<u>Pension Liabilities, Pension Expense, and Deferred Outflows of Resources and Deferred Inflows of Resources Related to Pensions</u>

Public Employees' Retirement System - At December 31, 2017 the Fire District's proportionate share of the PERS net pension liability was \$795,780.00. The net pension liability was measured as of June 30, 2017, and the total pension liability used to calculate the net pension liability was determined by an actuarial valuation as of July 1, 2016. The total pension liability was calculated through the use of updated procedures to roll forward from the actuarial valuation date to the measurement date of June 30, 2017. The Fire District's proportion of the net pension liability was based on a projection of the Fire District's long-term share of contributions to the pension plan relative to the projected contributions of all participating employers, actuarially determined. For the June 30, 2017 measurement date, the Fire District's proportion was 0.0034185315%, which was a decrease of 0.0000233684% from its proportion measured as of June 30, 2016.

At December 31, 2017, the Fire District's proportionate share of the PERS pension expense, calculated by the Plan as of the June 30, 2017 measurement date was \$59,309.00.

Police and Firemen's Retirement System - At December 31, 2017, the Fire District's and State of New Jersey's proportionate share of the PFRS net pension liability was as follows:

Fire District's Proportionate Share of Net Pension Liability \$ 15,056,015.00

State of New Jersey's Proportionate Share of Net Pension
Liability Associated with the Fire District

1,686,400.00

\$ 16,742,415.00

<u>Pension Liabilities, Pension Expense, and Deferred Outflows of Resources and Deferred Inflows of Resources Related to Pensions (Cont'd)</u>

Police and Firemen's Retirement System (Cont'd) - The net pension liability was measured as of June 30, 2017, and the total pension liability used to calculate the net pension liability was determined by an actuarial valuation as of July 1, 2016. The total pension liability was calculated through the use of updated procedures to roll forward from the actuarial valuation date to the measurement date of June 30, 2017. The Fire District's proportion of the net pension liability was based on a projection of the Fire District's long-term share of contributions to the pension plan relative to the projected contributions of all participating employers and the State of New Jersey, actuarially determined. For the June 30, 2017 measurement date, the Fire District's proportion was 0.0975252582%, which was a decrease of 0.0053922592% from its proportion measured as of June 30, 2016. Likewise, at June 30, 2017, the State of New Jersey's proportion, on-behalf of the Fire District, was 0.0975252582%, which was a decrease of 0.0053922592% from its proportion, on-behalf of the Fire District, measured as of June 30, 2016.

At December 31, 2017, the Fire District's proportionate share of the PFRS pension expense, calculated by the Plan as of the June 30, 2017 measurement date is \$1,282,997.00.

At December 31, 2017, the State's proportionate share of the PFRS pension expense, associated with the Fire District, calculated by the Plan as of the June 30, 2017 measurement date is \$206,285.00. This on-behalf expense has been recognized by the Fire District in the government-wide financial statements.

Deferred Outflows of Resources and Deferred Inflows of Resources - At December 31, 2017, the Fire District reported deferred outflows of resources and deferred inflows of resources related to pensions from the following sources:

	Deferred Outflows of Resources				Deferred Inflows of Resources					es	
		<u>PERS</u>		<u>PFRS</u>	<u>Total</u>		<u>PERS</u>		<u>PFRS</u>		<u>Total</u>
Differences between Expected and Actual Experience	\$	18,738.00	\$	97,674.00	\$ 116,412.00		-	\$	88,366.00	\$	88,366.00
Changes of Assumptions		160,322.00		1,856,574.00	2,016,896.00	\$	159,734.00		2,465,735.00		2,625,469.00
Net Difference between Projected and Actual Earnings on Pension Plan Investments		5,419.00		287,304.00	292,723.00		-		-		-
Changes in Proportion and Differences between Fire District Contributions and Proportionate Share of Contributions		51,521.00		540,912.00	592,433.00		36,436.00		801,922.00		838,358.00
Fire District Contributions Subsequent to the Measurement Date		15,835.00		431,559.00	447,394.00				-		
	\$	251,835.00	\$	3,214,023.00	\$ 3,465,858.00	\$	196,170.00	\$	3,356,023.00	\$	3,552,193.00

\$15,835.00 and \$431,559.00 for PERS and PFRS, respectively, included in deferred outflows of resources, will be included as a reduction of the net pension liability in the year ending December 31, 2018. These amounts were based on an estimated April 1, 2019 contractually required contribution, prorated from the pension plans measurement date of June 30, 2017 to the Fire District's year end of December 31, 2017.

<u>Pension Liabilities, Pension Expense, and Deferred Outflows of Resources and Deferred Inflows of Resources Related to Pensions (Cont'd)</u>

Deferred Outflows of Resources and Deferred Inflows of Resources (Cont'd) - The Fire District will amortize the above other deferred outflow of resources and deferred inflows of resources related to pensions over the following number of years:

	PE	RS	PFRS		
	Deferred Outflows of Resources	Deferred Inflows of Resources	Deferred Outflows of Resources	Deferred Inflows of Resources	
Differences between Expected					
and Actual Experience					
Year of Pension Plan Deferral:					
June 30, 2014	-	_	-	-	
June 30, 2015	5.72	_	-	5.53	
June 30, 2016	5.57	_	-	5.58	
June 30, 2017	5.48	_	5.59	-	
Changes of Assumptions					
Year of Pension Plan Deferral:					
June 30, 2014	6.44	_	6.17	-	
June 30, 2015	5.72	-	5.53	-	
June 30, 2016	5.57	_	5.58	-	
June 30, 2017	-	5.48	-	5.59	
Net Difference between Projected					
and Actual Earnings on Pension					
Plan Investments					
Year of Pension Plan Deferral:					
June 30, 2014	-	5.00	-	5.00	
June 30, 2015	-	5.00	-	5.00	
June 30, 2016	5.00	-	5.00	-	
June 30, 2017	5.00	-	5.00	-	
Changes in Proportion and Differences between Fire District Contributions and Proportionate Share of Contributions Year of Pension Plan Deferral:					
June 30, 2014	6.44	6.44	6.17	6.17	
June 30, 2015	5.72	5.72	5.53	5.53	
June 30, 2016	5.57	5.57	5.58	5.58	
June 30, 2017	5.48	5.48	5.59	5.59	
,					

<u>Pension Liabilities, Pension Expense, and Deferred Outflows of Resources and Deferred Inflows of Resources Related to Pensions (Cont'd)</u>

Deferred Outflows of Resources and Deferred Inflows of Resources (Cont'd) - Other amounts included as deferred outflows of resources and deferred inflows of resources related to pensions will be recognized in future periods as follows:

Year Ending Dec 31,	<u>PERS</u>	<u>PFRS</u>	<u>Total</u>
2018	\$ 20,645.00	\$ 100,727.00	\$ 121,372.00
2019	30,181.00	413,699.00	443,880.00
2020	22,956.00	(36,349.00)	(13,393.00)
2021	(16,442.00)	(697,486.00)	(713,928.00)
2022	(17,510.00)	(354, 150.00)	(371,660.00)
	\$ 39,830.00	\$ (573,559.00)	\$ (533,729.00)

Actuarial Assumptions

The net pension liability was measured as of June 30, 2017, and the total pension liability used to calculate the net pension liability was determined by an actuarial valuation as of July 1, 2016. The total pension liability was calculated through the use of updated procedures to roll forward from the actuarial valuation date to the measurement date of June 30, 2017. This actuarial valuation used the following actuarial assumptions, applied to all periods included in the measurement:

	<u>PERS</u>	<u>PFRS</u>
Inflation Rate	2.25%	2.25%
Salary Increases: Through 2026 Thereafter	1.65% - 4.15% Based on Age 2.65% - 5.15% Based on Age	2.10% - 8.98% Based on Age 3.10% - 9.98% Based on Age
Investment Rate of Return	7.00%	7.00%
Mortality Rate Table	RP-2000	RP-2000
Period of Actuarial Experience Study upon which Actuarial Assumptions were Based	July 1, 2011 - June 30, 2014	July 1, 2010 - June 30, 2013

Actuarial Assumptions (Cont'd)

For PERS, preretirement mortality rates were based on the RP-2000 Employee Preretirement Mortality Table for male and female active participants. For State employees, mortality tables are set back 4 years for males and females. For local employees, mortality tables are set back 2 years for males and 7 years for females. In addition, the tables provide for future improvements in mortality from the base year of 2013 using a generational approach based on the Plan actuary's modified MP-2014 projection scale. Postretirement mortality rates were based on the RP-2000 Combined Healthy Male and Female Mortality Tables (set back 1 year for males and females) for service retirements and beneficiaries of former members and a one-year static projection based on mortality improvement Scale AA. In addition, the tables for service retirements and beneficiaries of former members provide for future improvements in mortality from the base year of 2013 using a generational approach based on the Plan actuary's modified MP-2014 projection scale. Disability retirement rates used to value disabled retirees were based on the RP-2000 Disabled Mortality Table (set back 3 years for males and set forward 1 year for females).

For PFRS, preretirement mortality rates were based on the RP-2000 Preretirement mortality tables projected thirteen years using Projection Scale BB and then projected on a generational basis using the Plan actuary's modified 2014 projection scales. Post-retirement mortality rates for male service retirements and beneficiaries are based the RP-2000 Combined Healthy Mortality Tables projected one year using Projection Scale AA and three years using the Plan actuary's modified 2014 projection scales and further projected on a generational basis using the Plan actuary's modified 2014 projection scales. Postretirement mortality rates for female service retirements and beneficiaries were based on the RP-2000 Combined Healthy Mortality Tables projected thirteen years using Projection Scale BB and then three years using the Plan actuary's modified 2014 projection scales and further projected on a generational basis using the Plan actuary's modified 2014 projection scales. Disability mortality rates were based on special mortality tables used for the period after disability retirement.

For PERS and PFRS, in accordance with State statute, the long-term expected rate of return on Plan investments (7.00% at June 30, 2017) is determined by the State Treasurer, after consultation with the Directors of the Division of Investments and Division of Pensions and Benefits, the board of trustees and the actuaries. The long-term expected rate of return was determined using a building block method in which best-estimate ranges of expected future real rates of return (expected returns, net of pension plan investment expense and inflation) are developed for each major asset class. These ranges are combined to produce the long-term expected rate of return by weighting the expected future real rates of return by the target asset allocation percentage and by adding expected inflation.

Actuarial Assumptions (Cont'd)

Best estimates of arithmetic rates of return for each major asset class included in PERS's and PFRS's target asset allocation as of June 30, 2017 are summarized in the following table:

	_	Long-Term
	Target	Expected Real
Asset Class	<u>Allocation</u>	Rate of Return
Absolute Return/Risk Mitigation	5.00%	5.51%
Cash Equivalents	5.50%	1.00%
U.S. Treasuries	3.00%	1.87%
Investment Grade Credit	10.00%	3.78%
Public High Yield	2.50%	6.82%
Global Diversified Credit	5.00%	7.10%
Credit Oriented Hedge Funds	1.00%	6.60%
Debt Related Private Equity	2.00%	10.63%
Debt Related Real Estate	1.00%	6.61%
Private Real Estate	2.50%	11.83%
Equity Related Real Estate	6.25%	9.23%
U.S. Equity	30.00%	8.19%
Non-U.S. Developed Markets Equity	11.50%	9.00%
Emerging Markets Equity	6.50%	11.64%
Buyouts/Venture Capital	8.25%	13.08%
	100.00%	

Discount Rate - The discount rate used to measure the total pension liability at June 30, 2017 was 5.00% for PERS and 6.14% for PFRS. For both PERS and PFRS, the respective single blended discount rates were based on the long-term expected rate of return on pension plan investments of 7.00%, and a municipal bond rate of 3.58% as of June 30, 2017, based on the Bond Buyer Go 20-Bond Municipal Bond Index which includes tax-exempt general obligation municipal bonds with an average rating of AA/Aa or higher. The projection of cash flows used to determine the discount rates assumed that contributions from Plan members will be made at the current member contribution rates and that contributions from employers and the nonemployer contributing entity will be made based on the contribution rate in the most recent fiscal year. The State employer contributed 40% of the actuarially determined contributions and the local employers contributed 100% of their actuarially determined contributions. Based on those assumptions, the Plan's fiduciary net position was projected to be available to make projected future benefit payments of current plan members through 2040 for PERS and through 2057 for PFRS; therefore, the long-term expected rate of return on Plan investments was applied to projected benefit payments through 2040 for PERS and through 2057 for PFRS, and the municipal bond rate was applied to projected benefit payments after that date in determining the total pension liabilities

<u>Sensitivity of Fire District's Proportionate Share of Net Pension Liability to Changes in the Discount Rate</u>

Public Employees' Retirement System (PERS) - The following presents the Fire District's proportionate share of the net pension liability at June 30, 2017, the Plan's measurement date, calculated using a discount rate of 5.00%, as well as what the Fire District's proportionate share of the net pension liability would be if it were calculated using a discount rate that is 1% lower or 1% higher than the current rates used:

	PERS					
		1% Decrease (4.00%)	Di	Current scount Rate (5.00%)		1% Increase (6.00%)
Fire District's Proportionate Share of the Net Pension Liability	\$	987,218.00	\$	795,779.00	\$	636,287.00

Police and Firemen's Retirement System (PFRS) - As previously mentioned, PFRS has a special funding situation, where the State of New Jersey pays a portion of the Fire District's annual required contribution. As such, the net pension liability as of June 30, 2017, the Plan's measurement date, for the Fire District and the State of New Jersey, calculated using a discount rate of 6.14%, as well as using a discount rate that is 1% lower or 1% higher than the current rates used is as follows:

	PFRS					
	1% Decrease <u>(5.14%)</u>	Current Discount Rate (6.14%)	1% Increase <u>(7.14%)</u>			
Fire District's Proportionate Share of the Net Pension Liability	\$ 19,837,540.00	\$ 15,056,015.00	\$ 11,127,449.00			
State of New Jersey's Proportionate Share of Net Pension Liability associated with the Fire District	2,221,970.88	1,686,400.00	1,246,367.62			
	\$ 22,059,510.88	\$ 16,742,415.00	\$ 12,373,816.62			

Pension Plan Fiduciary Net Position

For purposes of measuring the net pension liability, deferred outflows of resources and deferred inflows of resources related to pensions, and pension expense, information about the respective fiduciary net position of the PERS and PFRS and additions to/deductions from PERS' and PFRS' respective fiduciary net position have been determined on the same basis as they are reported by PERS and PFRS. Accordingly, benefit payments (including refunds of employee contributions) are recognized when due and payable in accordance with the benefit terms. Investments are reported at fair value. For additional information about PERS and PFRS, please refer to the Plan's Comprehensive Annual Financial Report (CAFR) which can be found at http://www.state.nj.us/treasury/pensions/financial-reports.shtml.

Note 8: RISK MANAGEMENT

The Fire District is exposed to various risks of loss related to torts; theft of, damage to, and destruction of assets; errors and omissions; injuries to employees; and natural disasters.

New Jersey Unemployment Compensation Insurance - The Township of Evesham (the "Township") has elected to fund its New Jersey Unemployment Compensation Insurance under the "Benefit Reimbursement Method". Under this plan, the Township is required to reimburse the New Jersey Unemployment Trust Fund for benefits paid to its former employees and charged to its account with the State. The Township is billed quarterly for amounts due to the State. The Fire District is required to reimburse the Township for benefits paid to its former employees. There were no reimbursements made to the State by the Township on behalf of the Fire District for the years ended December 31, 2017, 2016 and 2015, nor are there any unreimbursed unemployment claims as of December 31, 2017.

<u>Joint Insurance Fund</u> - The Fire District, through the Township of Evesham, is a member of the Professional Municipal Management Joint Insurance Fund. The Fund provides its members with the following coverage:

Workers' Compensation
General Liability
Auto Liability
Property / Boiler & Machinery
Auto Physical Damage
Public Officials
Non-owned Aircraft Liability
Employment Practices Liability Coverage subject to the compliance program
Environmental Impairment Liability Coverage

Contributions to the Fund, including a reserve for contingencies, are payable in two installments and are based on actuarial assumptions determined by the Fund's actuary. The Commissioner of Insurance may order additional assessments to supplement the Fund's claim, loss retention, or administrative accounts to assure the payment of the Fund's obligations.

The Fund provides the Fire District with the following coverage:

Property
Crime
Casualty (Liability)
Business Automobile
Workers' Compensation
Environmental Legal Liability
Storage Tank System Third-Party Liability
Public Employee Bond
Public Officials and Employment Liability
Volunteer Emergency Services Directors and Officers Liability

Contributions to the Fund, are payable in semiannual premiums and is based on actuarial assumptions determined by the Fund's actuary. The Fire District's agreement with the pool provides that the pool will be self-sustaining through member premiums and will reinsure through commercial insurance for claims in excess of \$500,000.00 for each insured event.

The Fund publishes its own financial report for the year ended December 31, 2017, which can be obtained from:

Professional Municipal Management JIF Park 80 West, Plaza One Saddle Brook, New Jersey 07663

Note 8: RISK MANAGEMENT (CONT'D)

<u>Self-Insurance Plan</u> - In 2012, the Township of Evesham (the "Township") adopted a plan of self-insurance for employee health insurance and prescriptions. The Township has established a reserve for self-insurance to account for and finance its related uninsured risks of loss up to \$75,000.00 per person, per year. Insurance Administrators of America acts as administrator of the plan. The Township purchases commercial insurance for claims in excess of the \$75,000.00.

The Fire District provides its employees with health insurance and prescriptions through the Township's self-insurance plan. As the Township receives invoices from the administrator of the plan, they in turn invoice the Fire District for their applicable share. The Fire District funds these claims in their annual budget and the amounts of settlements have not exceeded insurance coverage for each of the past three years.

The following is a summary of the Fire District's claims incurred, claims paid, and unpaid claims for the current and previous year:

	<u>2017</u>	<u>2016</u>	<u>2015</u>
Unpaid Claims, January 1,	\$ 54,251.08	\$ 10,582.32	\$ 10,582.32
Claims Incurred	617,577.51	736,857.46	759,008.86
Payment of Claims	(636,257.55)	(693,188.70)	(759,008.86)
Unpaid Claims, December 31,	\$ 35,571.04	\$ 54,251.08	\$ 10,582.32

There have been no settlements that exceed the Fire District's coverage for years ended December 31, 2017, 2016, and 2015.

Note 9: <u>DEFERRED COMPENSATION</u>

The Fire District offers its employees a Deferred Compensation Plan in accordance with Internal Revenue Code Section 457 which has been approved by the Director of the Division of Local Government Services. The Plan, available to all full time employees at their option, permits employees to defer a portion of their salary to future years. The deferred compensation is not available to participants until termination, retirement, death, or unforeseeable emergency.

Amounts deferred under Section 457 plans must be held in trust for the exclusive benefit of participating employees and not be accessible by the Fire District or its creditors. Since the Fire District does not have a fiduciary relationship with the Plan, the balances and activities of the Plan are not reported in the Fire District's financial statements.

Note 10: COMPENSATED ABSENCES

The Fire District accounts for compensated absences (e.g., unused vacation, sick leave) as directed by Governmental Accounting Standards Board Statement No. 16 (GASB 16), "Accounting for Compensated Absences". A liability for compensated absences attributable to services already rendered and not contingent on a specific event that is outside the control of the employer and employee is accrued as employees earn the rights to the benefits.

Fire District employees earn paid vacation, personal, and sick leave based upon individual employment contracts. Vacation, personal, and sick leave not used during the year may be accumulated up to a maximum number of hours based upon individual employment contracts. At time of termination or retirement, employees are compensated at their current rate of pay for unused time accordance with such employment contracts.

Note 10: COMPENSATED ABSENCES (CONT'D)

The liability for vested compensated absences is recorded within those funds as the benefits accrue to employees. As of December 31, 2017, the liability for compensated absences reported on the government-wide statement of net position was \$611,092.63.

Note 11: INTERFUND RECEIVABLES, PAYABLES, AND TRANSFERS

The composition of interfund balances at December 31, 2017 is as follows:

<u>Fund</u>	 terfunds ceivable	 iterfunds Payable
General Capital Projects	\$ 3,556.25	\$ 3,556.25
	\$ 3,556.25	\$ 3,556.25

The interfund receivables and payables above predominately resulted from payments made by certain funds on behalf of other funds. During the year 2018, the Fire District expects to liquidate such interfunds, depending upon the availability of cash flow.

Note 12: CONCENTRATIONS

A significant source of revenue for the Fire District comes from its ability to levy property taxes (see note 1 for detail on property taxes). The ability to levy property taxes, and the limits to which property taxes can be levied, are promulgated by State statute. As a result of this dependency, the Fire District's operations are significantly reliant and impacted by State laws and regulations regarding property taxes.

Note 13: FUND BALANCES APPROPRIATED - GENERAL FUND

The 2018 annual budget of the Fire District was adopted on January 18, 2018, and subsequently approved by the voters at the annual election held on February 17, 2018. The adopted budget utilized \$954,112.00 of fund balance in the general fund.

The following presents the total fund balance of the general fund as of the end of the last five years and the amount utilized in the subsequent year's budget:

<u>Year</u>	Balance Dec. 31	tilization in ubsequent <u>Budget</u>
2017	\$ 3,833,453.77	\$ 954,112.00
2016	3,662,472.26	425,000.00
2015	3,280,932.57	425,000.00
2014	2,783,665.92	425,000.00
2013	2,366,882.38	375,000.00

Note 14: FUND BALANCES

RESTRICTED

Capital Projects Fund

At a special election held on December 11, 2007, the Fire District proposed a capital ballot question to the voters. The voter-approved capital project authorized the Fire District to acquire six pieces of fire apparatus along with the associated equipment; to renovate and improve the Main Street Station, Kings Grant Station, and the Kettle Run Station; and to acquire furniture, fixtures, and equipment for the station renovations and improvements. The Fire District was approved to expend an amount not to exceed \$3,500,000.00 for the foregoing capital projects, and on March 26, 2009, issued general obligation bonds in the amount of \$3,500,000.00 to permanently fund the projects. As of December 31, 2017, the restricted fund balance of this project is \$4,166.87.

At the annual election held on February 19, 2011, the Fire District proposed a capital ballot question to the voters. The voter-approved ballot question authorized the Fire District to acquire five new fire rescue vehicles along with the associated equipment; and to complete various improvements at the Fire District's facilities. The Fire District was approved to expend an amount not to exceed \$1,000,000.00 for the foregoing capital projects, and on May 8, 2013, the Fire District issued a bond anticipation note for \$750,000.00 to partially provide funding for the project. The remaining \$250,000.00 of funding was provided for in the Fire District's 2012 annual budget. As of December 31, 2017, the restricted fund balance of this project is \$45,178.63.

At the annual election held on February 16, 2013, the Fire District proposed a capital ballot question to the voters. The voter-approved ballot question authorized the Fire District to acquire two new fire rescue vehicles along with the associated equipment; and to acquire an air bottle refilling station. The Fire District was approved to expend an amount not to exceed \$1,950,000.00 for the foregoing capital projects, and on February 26, 2014, issued general obligation bonds in the amount of \$1,950,000.00 to permanently fund the project. As of December 31, 2017, the restricted fund balance of this project is \$2,994.95.

The total restricted fund balance for the capital projects fund as of December 31, 2017 is \$52,340.45.

ASSIGNED

As stated in note 1, the assigned fund balance classification includes amounts that are constrained by the Fire District's *intent* to be used for specific purposes, but are neither restricted nor committed. Specific assignments of the Fire District's fund balance are summarized as follows:

General Fund

Other Purposes - As of December 31, 2017, the Fire District had \$17,201.11 of encumbrances outstanding for purchase orders and contracts signed by the Fire District, but not completed, as of the close of the year.

For Subsequent Year's Expenditures - The Fire District has appropriated and included as an anticipated revenue for the year ending December 31, 2018, \$954,112.00 of general fund balance at December 31, 2017.

Note 14: FUND BALANCES (CONT'D)

UNASSIGNED

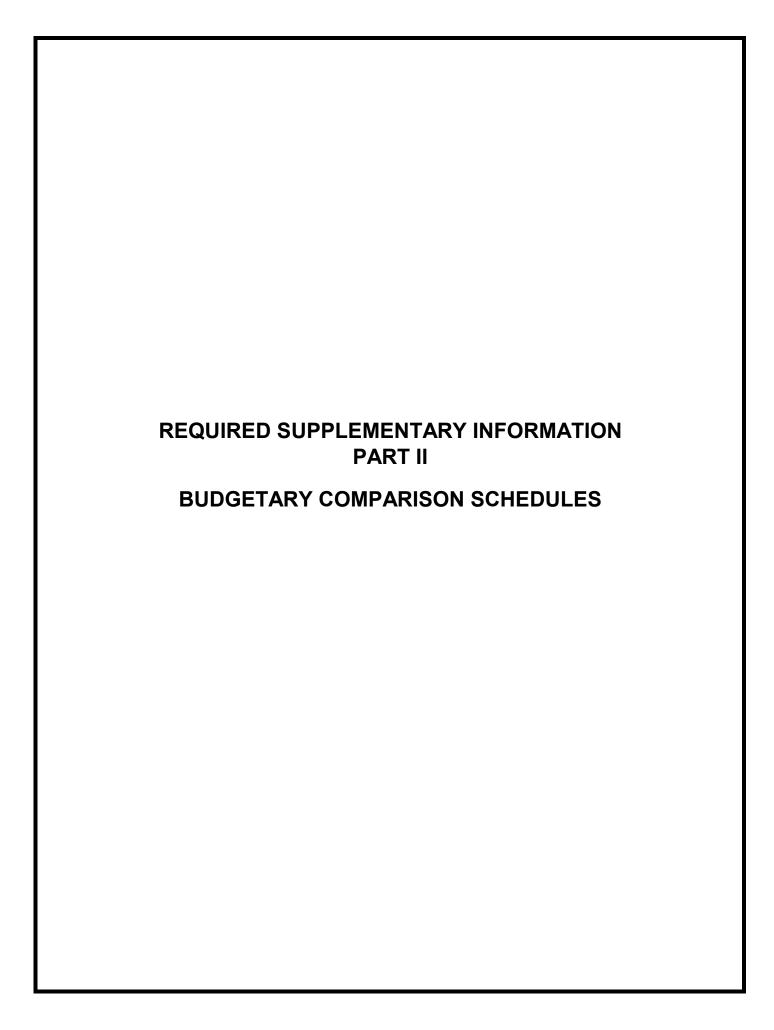
As stated in note 1, the unassigned fund balance classification represents fund balance that has not been restricted, committed, or assigned to specific purposes. The Fire District's unassigned fund balance is summarized as follows:

General Fund - As of December 31, 2017, \$2,862,140.66 of general fund balance was unassigned.

Capital Projects Fund - As of December 31, 2017, \$55,896.70 of capital projects fund is a deficit balance related to a project the Fire District proposed to the voters at the annual election held on February 18, 2017. The Fire District has an authorization to issue debt to fund this project but has not yet issued such debt. The voter-approved ballot question authorized the Fire District to acquire a heavy rescue fire apparatus, together with associated equipment, conduct renovations and improvements on the Main Street Station, Kings Grant Station, and Kettle Run Station, and acquire furniture, fixtures, and equipment for said renovations and improvements together with such other work or improvements as may be necessary to complete the projects. The Fire District was approved to expend an amount not to exceed \$1,275,000.00 for the foregoing capital projects.

Note 15: SUBSEQUENT EVENT

<u>Capital Referendum</u> - At a special meeting held on November 4, 2017, the legal voters of the Fire District approved a capital referendum to (a) undertake a capital improvement program consisting of: (i) acquisition of a command vehicle and associated equipment; (ii) firefighter turn-out gear (personal protective equipment); and, (iii) vehicle trailer; (b) expend for all of the foregoing an amount not to exceed \$77,000.00.



TOWNSHIP OF EVESHAM FIRE DISTRICT NO. 1

Required Supplementary Information - Part II
General Fund
Budgetary Comparison Schedule
For the Year Ended December 31, 2017

	Original <u>Budget</u>	Budget Modifications / <u>Transfers</u>	Final <u>Budget</u>	<u>Actual</u>	Variance Positive (Negative) <u>Final to Actual</u>
REVENUES:					
Miscellaneous Anticipated Revenues: Interest on Investments and Deposits Other Revenue - EMS Billing	\$ 10,000.00 925,000.00		\$ 10,000.00 925,000.00	\$ 5,301.98 965,485.95	\$ (4,698.02) 40,485.95
Total Miscellaneous Anticipated Revenues	935,000.00		935,000.00	970,787.93	35,787.93
Operating Grant Revenue: Supplemental Fire Services Grant (P.L. 1985, Ch. 295) Fire Prevention Grant	13,848.00 1,800.00		13,848.00 1,800.00	13,848.00 1,800.00	
Total Operating Grant Revenue	15,648.00		15,648.00	15,648.00	
Revenues Offset with Appropriations: Uniform Fire Safety Act (P.L. 1983, Ch. 383): Annual Registration Fees Penalties and Fines Other Revenues	231,000.00 9,500.00 500.00		231,000.00 9,500.00 500.00	257,909.43 4,076.00 60.00	26,909.43 (5,424.00) (440.00)
Total Revenues Offset with Appropriations	241,000.00		241,000.00	262,045.43	21,045.43
Amount to be Raised by Taxation to Support the District Budget	6,051,716.00		6,051,716.00	6,069,734.23	18,018.23
Total Anticipated Revenues	7,243,364.00		7,243,364.00	7,318,215.59	74,851.59
Non-Budgetary Revenues: Miscellaneous				37,011.80	37,011.80
Total Revenues	7,243,364.00		7,243,364.00	7,355,227.39	111,863.39
					(O ti 1)

TOWNSHIP OF EVESHAM FIRE DISTRICT NO. 1

Required Supplementary Information - Part II
General Fund
Budgetary Comparison Schedule
For the Year Ended December 31, 2017

	Original <u>Budget</u>	Budget Modifications / <u>Transfers</u>	Final <u>Budget</u>	<u>Actual</u>	Variance Positive (Negative) <u>Final to Actual</u>	
EXPENDITURES:						
Operating Appropriations:						
Administration:						
Salary and Wages:						
Commissioners	\$ 7,500.00		\$ 7,500.00	\$ 7,500.00		
Business Manager	126,572.00		126,572.00	126,571.24	\$ 0.76	
Assistant Business Manager	75,000.00		75,000.00	28,789.85	46,210.15	
Administrative Coordinator	65,633.00	\$ (0.56)	65,632.44	65,632.44		
Information Technology Coordinator	85,000.00		85,000.00	26,153.84	58,846.16	
Leave Buy-back	7,260.00	(0.44)	7,259.56	4,868.12	2,391.44	
In-House Counsel	12,000.00		12,000.00	12,000.00		
Fringe Benefits	117,375.00	1.00	117,376.00	95,589.47	21,786.53	
Other Expenses:						
Election Expense	5,000.00		5,000.00	3,139.91	1,860.09	
Legal Advertising	3,000.00		3,000.00	1,813.66	1,186.34	
Dues & Subscriptions	10,150.00		10,150.00	4,806.64	5,343.36	
Stationary / Office Supplies	20,132.04		20,132.04	11,543.65	8,588.39	
Legal Services	10,000.00	5,000.00	15,000.00	13,940.78	1,059.22	
Audit Services	20,000.00		20,000.00	20,000.00		
Other Professional Services	167,979.82	(5,000.00)	162,979.82	137,095.25	25,884.57	
Recruit Administration	15,000.00		15,000.00	13,937.43	1,062.57	
Postage	3,000.00		3,000.00	2,770.37	229.63	
Total Administration	750,601.86		750,601.86	576,152.65	174,449.21	
Cost of Operations and Maintenance:						
Salary and Wages:						
Chief	175,545.00		175,545.00	175,544.03	0.97	
Assistant Chief	167,013.00		167,013.00	167,012.44	0.56	
Captains	33,485.00	96,611.00	130,096.00	100,016.96	30,079.04	
Lieutenants	506,740.00	(61,169.00)	445,571.00	445,570.93	0.07	
Firefighters / EMT's	2,355,125.00	, , ,	2,355,125.00	2,273,676.90	81,448.10	
Overtime	70,000.00	6,000.00	76,000.00	73,108.97	2,891.03 (Continued)	

TOWNSHIP OF EVESHAM FIRE DISTRICT NO. 1

Required Supplementary Information - Part II
General Fund
Budgetary Comparison Schedule
For the Year Ended December 31, 2017

	Budget Original Modifications / <u>Budget</u> <u>Transfers</u>		Final <u>Budget</u>	<u>Actual</u>	Variance Positive (Negative) <u>Final to Actual</u>	
EXPENDITURES (CONT'D):						
Operating Appropriations (Cont'd): Cost of Operations and Maintenance (Cont'd):						
Salary and Wages (Cont'd):						
Leave Buy-back	\$ 70,000.00	\$ 30,500.00	\$ 100.500.00	\$ 100,407.22	\$ 92.78	
Compensated Absences	50,000.00	(31,500.00)	18,500.00	Ψ 100,101.22	18,500.00	
Salary Adjustments	50,000.00	(40,442.00)	9,558.00		9,558.00	
Fringe Benefits	1,814,666.00	(10,112.00)	1,814,666.00	1,798,599.44	16,066.56	
Other Expenses:	1,511,555.55		1,011,000.00	1,700,000.11	10,000.00	
Motor Fuel	51,067.10	(5,000.00)	46,067.10	35,993.78	10,073.32	
Insurance	108,150.00	(0,000.00)	108.150.00	108.150.00	.0,0.0.0_	
Radio Maintenance	7,410.74		7,410.74	5.358.25	2,052.49	
Equipment Maintenance	45,611.84		45,611.84	28,934.27	16,677.57	
Building Maintenance	67,057.20		67,057.20	45,308.32	21,748.88	
Vehicle Maintenance	79,819.84	10,000.00	89,819.84	83,581.60	6,238.24	
Member Benefits	329,228.69	,	329,228.69	284,975.98	44,252.71	
Fire Hydrant Service	180,000.00		180,000.00	177,276.00	2,724.00	
Rent	12,500.00		12,500.00	12,500.00	·	
Supplies	21,437.01		21,437.01	18,901.42	2,535.59	
Training	91,747.28	100.00	91,847.28	89,672.07	2,175.21	
Uniform Expense	77,078.84		77,078.84	61,602.31	15,476.53	
Utilities	177,107.39		177,107.39	161,409.09	15,698.30	
Operating Contingency	50,000.00	(10,100.00)	39,900.00	9,024.78	30,875.22	
New Equipment	25,373.07	. ,	25,373.07		25,373.07	
EMS Billing Service Fees	57,652.06	5,000.00	62,652.06	60,201.64	2,450.42	
Fire Prevention Grant	1,800.00		1,800.00	1,800.00		
Other Assets - Non-Bondable	80,000.00		80,000.00	75,093.11	4,906.89	
Total Cost of Operations and Maintenance	6,755,615.06	_	6,755,615.06	6,393,719.51	361,895.55	

(Continued)

TOWNSHIP OF EVESHAM FIRE DISTRICT NO. 1

Required Supplementary Information - Part II
General Fund
Budgetary Comparison Schedule
For the Year Ended December 31, 2017

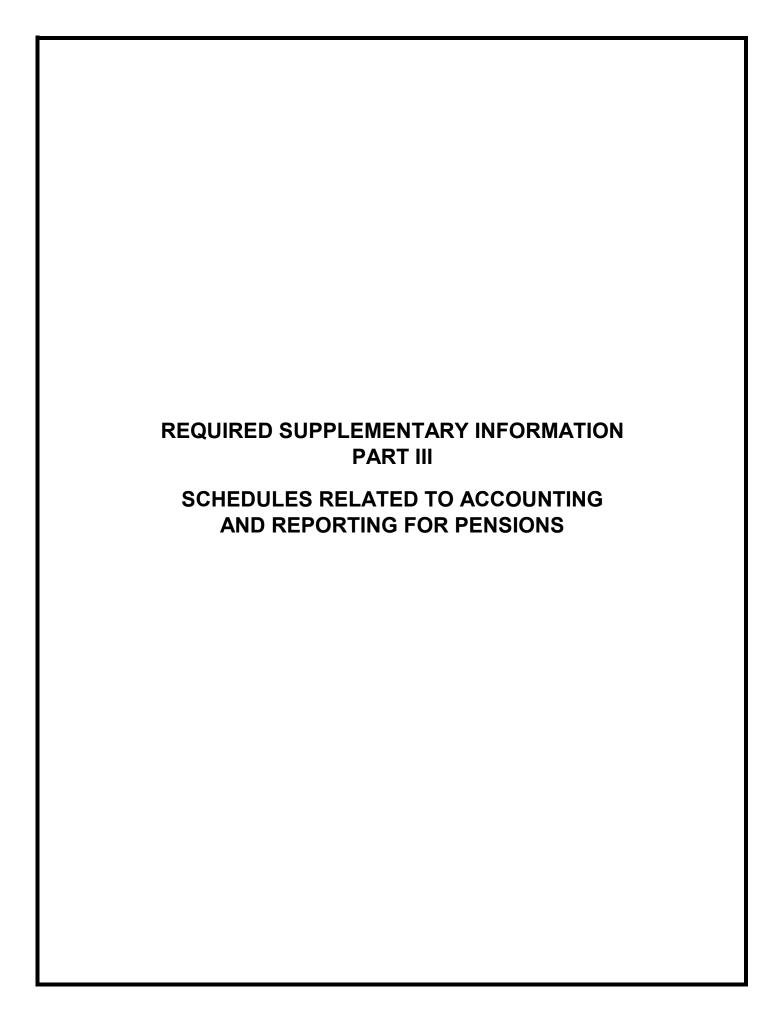
	Original <u>Budget</u>	Budget Modifications / <u>Transfers</u>	Final <u>Budget</u>	<u>Actual</u>	Variance Positive (Negative) <u>Final to Actual</u>
EXPENDITURES (CONT'D):					
Operating Appropriations (Cont'd): Operating Appropriations Offset with Revenues: Salary and Wages: Captain Firefighter / EMT / Inspector Fringe Benefits Other Expenses: Stationary / Office Supplies Code Enforcement Publications Uniform Expense	\$ 100,455.00 36,120.00 77,425.00 4,000.00 2,000.00 2,000.00	\$ (60.00) 60.00	\$ 100,455.00 36,120.00 77,425.00 3,940.00 2,060.00 2,000.00	\$ 100,455.00 36,120.00 77,424.71 695.33 2,059.70 78.01	\$ 0.29 3,244.67 0.30 1,921.99
Fire Prevention Materials Fire Prevention Training	12,000.00 7,074.00		12,000.00 7,074.00	11,963.08 6,317.89	36.92 756.11
Total Operating Appropriations Offset with Revenues	241,074.00		241,074.00	235,113.72	5,960.28
Total Expenditures	7,747,290.92		7,747,290.92	7,204,985.88	542,305.04
Excess (Deficiency) of Revenues Over (Under) Expenditures	(503,926.92)	-	(503,926.92)	150,241.51	654,168.43
OTHER FINANCING SOURCES (USES):					
Sale of Capital Assets				20,740.00	20,740.00
Excess (Deficiency) of Revenues and Other Financing Sources Over (Under) Expenditures and Other Financing Uses	\$ (503,926.92)		\$ (503,926.92)	170,981.51	\$ 674,908.43
Fund Balance, January 1				3,662,472.26	
Fund Balance, December 31				\$ 3,833,453.77	
Recapitulation: Assigned: Year-End Encumbrances For Subsequent Year's Expenditures Unassigned				\$ 17,201.11 954,112.00 2,862,140.66 \$ 3,833,453.77	

TOWNSHIP OF EVESHAM FIRE DISTRICT NO. 1

Required Supplementary Information - Part II Budgetary Comparison Schedule Note to Required Supplementary Information For the Year Ended December 31, 2017

Note A - Explanation of Differences between Budgetary Inflows and Outflows and GAAP Revenues and Expenditures.

Zagananon e. Zinereneze zetreen. Zaagetai, ilmene ana Gamene ana	. 0,		experientaree.
Sources / Inflows of Resources:		General <u>Fund</u>	Special Revenue <u>Fund</u>
Actual amounts (budgetary basis) "revenue" from the budgetary comparison schedule(s).	\$	7,355,227.39	
Total revenues as reported on the statement of revenues, expenditures, and changes in fund balances - governmental funds (B-2).	\$	7,355,227.39	
Uses / Outflows of Resources:			
Actual amounts (budgetary basis) "total expenditures" from the budgetary comparison schedule(s).	\$	7,204,985.88	
Total expenditures as reported on the statement of revenues, expenditures, and changes in fund balances - governmental funds (B-2).	\$	7,204,985.88	_



TOWNSHIP OF EVESHAM FIRE DISTRICT NO. 1

Required Supplementary Information - Part III
Schedule of the Fire District's Proportionate Share of the Net Pension Liability
Public Employees' Retirement System (PERS)

Last Five Plan Years

	Measurement Date Ended June 30,									
		<u>2017</u>		<u>2016</u>		<u>2015</u>		<u>2014</u>		<u>2013</u>
Fire District's Proportion of the Net Pension Liability	0.0	0034185315%	0	.0033951631%	0.	0033860539%	0.	0035121612%	0.0	0041655055%
Fire District's Proportionate Share of the Net Pension Liability	\$	795,780.00	\$	1,005,550.00	\$	760,101.23	\$	657,572.63	\$	796,110.87
Fire District's Covered Payroll (Plan Measurement Period)	\$	241,644.00	\$	237,324.00	\$	235,680.00	\$	235,680.00	\$	282,088.00
Fire District's Proportionate Share of the Net Pension Liability as a Percentage of Covered Payroll		329.32%		423.70%		322.51%		279.01%		282.22%
Plan Fiduciary Net Position as a Percentage of the Total Pension Liability		48.10%		40.14%		47.93%		52.08%		48.72%

TOWNSHIP OF EVESHAM FIRE DISTRICT NO. 1

Required Supplementary Information - Part III Schedule of the Fire District's Contributions Public Employees' Retirement System (PERS)

Last Five Years

	Year Ended December 31,									
		<u>2017</u>		<u>2016</u>		<u>2015</u>		2014		<u>2013</u>
Fire District's Contractually Required Contribution	\$	31,669.00	\$	30,162.00	\$	29,110.98	\$	28,953.75	\$	31,386.23
Fire District's Contribution in Relation to the Contractually Required Contribution		(31,669.00)		(30,162.00)		(29,110.98)		(28,953.75)		(31,386.23)
Fire District's Contribution Deficiency (Excess)	_	-			_	-				
Fire District's Covered Payroll (Calendar Year)	\$	208,271.00	\$	241,644.00	\$	237,324.00	\$	237,891.00	\$	235,680.00
Fire District's Contributions as a Percentage of Covered Payroll		15.21%		12.48%		12.27%		12.17%		13.32%

TOWNSHIP OF EVESHAM FIRE DISTRICT NO. 1

Required Supplementary Information - Part III
Schedule of the Fire District's Proportionate Share of the Net Pension Liability
Police and Firemen's Retirement System (PFRS)

Last Five Plan Years

	Measurement Date Ended June 30,									
	<u>2017</u>		<u>2016</u>	<u>2015</u>	<u>2014</u>	<u>2013</u>				
Fire District's Proportion of the Net Pension Liability		0.0975252582%	0.1029175174%	0.0973584448%	0.1026283082%	0.1028069766%				
Fire District's Proportionate Share of the Net Pension Liability	\$	15,056,015.00	\$ 19,659,878.00	\$ 16,216,523.30	\$ 12,909,689.36	\$ 13,667,259.92				
State's Proportionate Share of the Net Pension Liability associated with the Fire District		1,686,400.00	1,650,942.00	1,422,134.84	1,390,156.57	1,273,954.58				
Total	\$	16,742,415.00	\$ 21,310,820.00	\$ 17,638,658.14	\$ 14,299,845.93	\$ 14,941,214.50				
Fire District's Covered Payroll (Plan Measurement Period)	\$	3,170,888.00	\$ 3,307,848.00	\$ 3,114,852.00	\$ 3,240,012.00	\$ 3,249,364.00				
Fire District's Proportionate Share of the Net Pension Liability as a Percentage of Covered Payroll		474.82%	594.34%	520.62%	398.45%	420.61%				
Plan Fiduciary Net Position as a Percentage of the Total Pension Liability		58.60%	52.01%	56.31%	62.41%	58.70%				

TOWNSHIP OF EVESHAM FIRE DISTRICT NO. 1

Required Supplementary Information - Part III Schedule of the Fire District's Contributions Police and Firemen's Retirement System (PFRS) Last Five Years

	Year Ended December 31,										
		<u>2017</u>		<u>2016</u>		<u>2015</u>		<u>2014</u>		<u>2013</u>	
Fire District's Contractually Required Contribution	\$	863,117.00	\$	839,128.00	\$	791,378.94	\$	788,256.29	\$	750,287.00	
Fire District's Contribution in Relation to the Contractually Required Contribution		(863,117.00)		(839,128.00)		(791,378.94)		(788,256.29)		(750,287.00)	
Fire District's Contribution Deficiency (Excess)											
Fire District's Covered Payroll (Calendar Year)	\$	3,281,072.00	\$	3,203,377.00	\$	3,340,978.00	\$	3,145,260.00	\$	3,266,679.00	
Fire District's Contributions as a Percentage of Covered Payroll		26.31%		26.20%		23.69%		25.06%		22.97%	

TOWNSHIP OF EVESHAM FIRE DISTRICT NO. 1

Required Supplementary Information - Part III

Notes to Required Supplementary Information - Part III

For the Year Ended December 31, 2017

Public Employees	Retirement Sy	ystem (PERS
------------------	---------------	-------------

Changes in Benefit Terms:

None

Changes in Assumptions:

For 2017, the discount rate changed to 5.00% and the long-term rate of return changed to 7.00%. For 2016, the discount rate changed to 3.98%, the long-term expected rate of return changed to 7.65% from 7.90%, demographic assumptions were revised in accordance with the results of the July 1, 2011 - June 30, 2014 experience study and the mortality improvement scale incorporated the plan actuary's modified MP-2014 projection scale. Further, salary increases were assumed to increase between 1.65% and 4.15% (based on age) through fiscal year 2026 and 2.65% and 5.15% (based on age) for each fiscal year thereafter. For 2015, the discount rate changed to 4.90%. In addition, the social security wage base was set at \$118,500.00 for 2015, increasing 4.00% per annum, compounded annually and the 401(a)(17) pay limit was set at \$265,000.00 for 2015, increasing 3.00% per annum, compounded annually. For 2014, the discount rate was 5.39%.

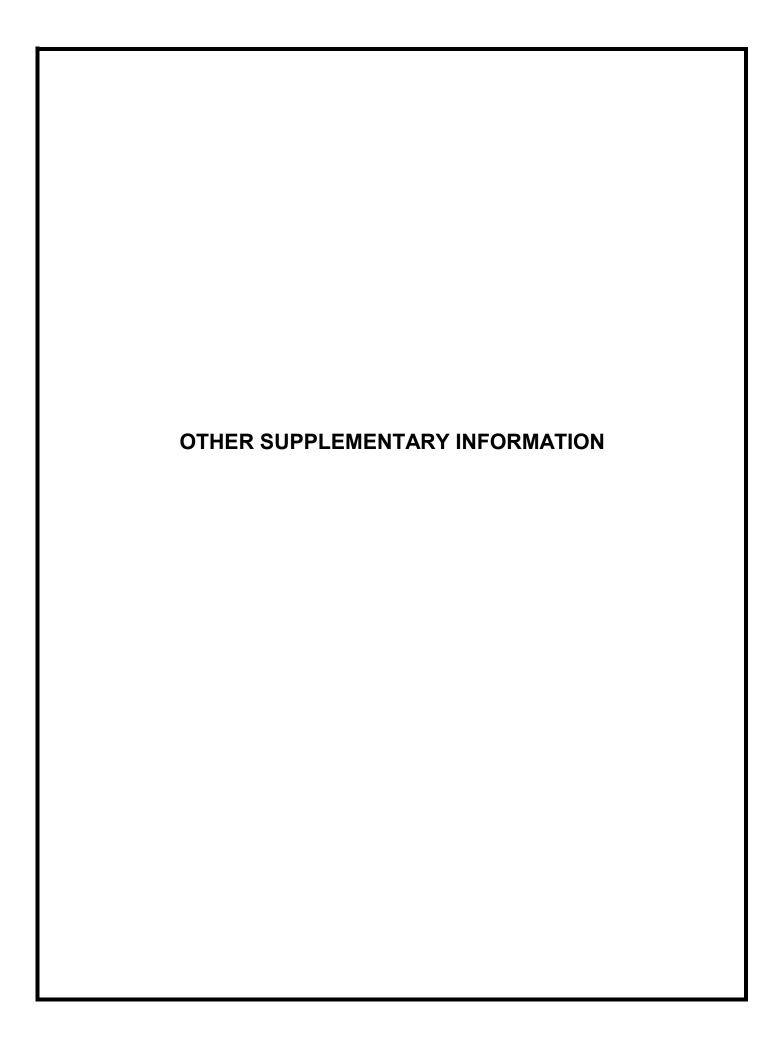
Police and Firemen's Retirement System (PFRS)

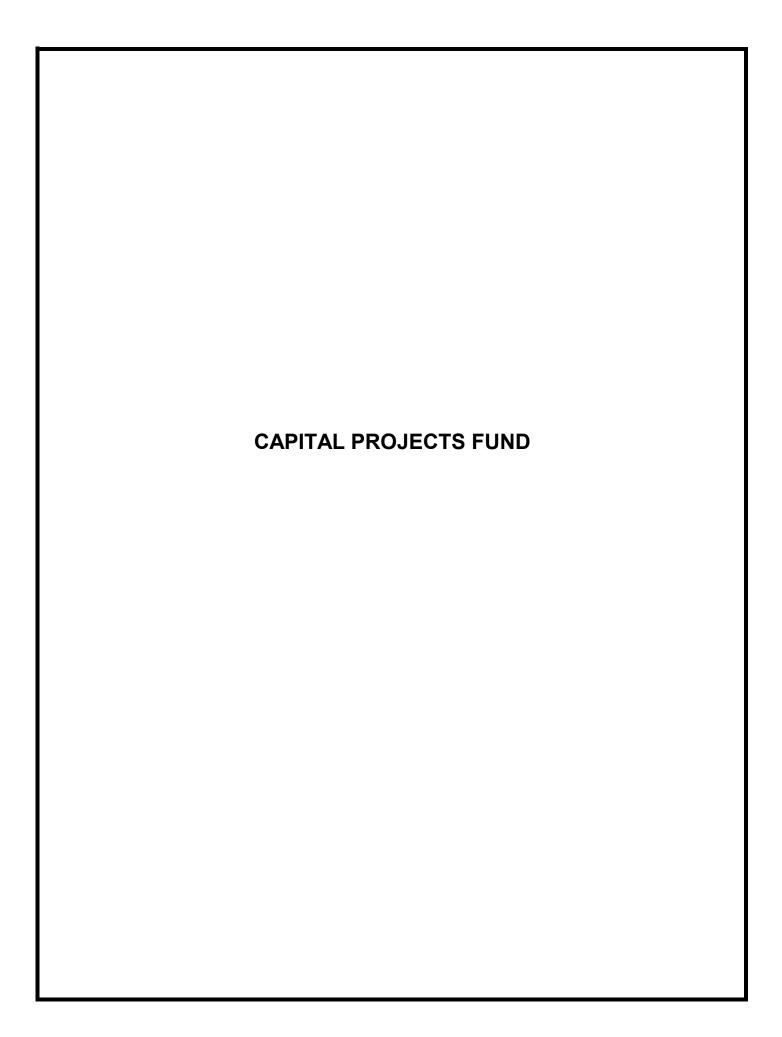
Changes in Benefit Terms:

In 2017, Chapter 26, P.L. 2016 increased the accidental death benefit payable to children if there is no surviving spouse to 70% of final compensation.

Changes in Assumptions:

For 2017, the discount rate changed to 6.14% and the long-term rate of returned changed to 7.00%. For 2016, the discount rate changed to 5.55%, the long-term expected rate of return changed to 7.65% from 7.90%, and the mortality improvement scale incorporated the plan actuary's modified 2014 projection scale. Further, salary increases were assumed to increase between 2.10% and 8.98% (based on age) through fiscal year 2026 and 3.10% and 9.98% (based on age) for each fiscal year thereafter. For 2015, the discount rate changed to 5.79% and demographic assumptions were revised in accordance with the results of the July 1, 2010 - June 30, 2013 experience study. For 2014, the discount rate was 6.32%.



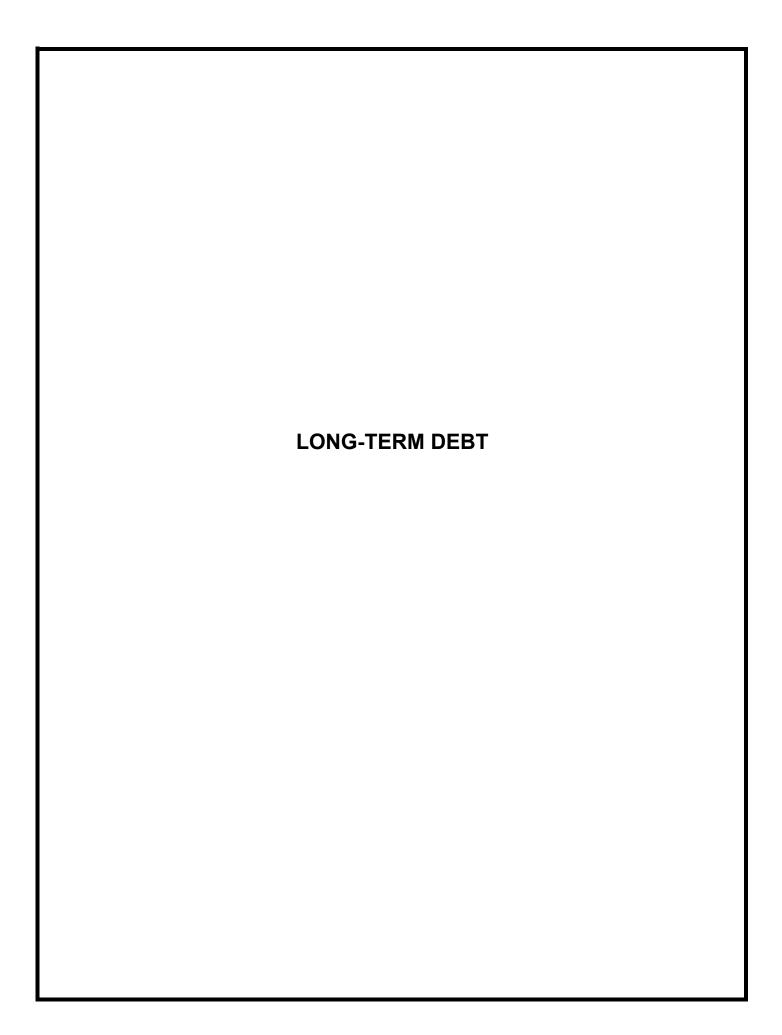


39200 Exhibit F-1

TOWNSHIP OF EVESHAM FIRE DISTRICT NO. 1

Capital Projects Fund
Summary Statement of Project Expenditures - Budgetary
For the Year Ended December 31, 2017

		Expenditures to Date			
Project Title / Issue	Original <u>Date</u>	Appropriations	Prior <u>Years</u>	Current <u>Year</u>	Balance <u>Dec. 31, 2017</u>
Capital Improvement Program Consisting of: (i) the Acquisition of Six (6) Pieces of Fire Apparatus, Together with Associated Equipment; (ii) Renovations and Improvements to the Main Street Station, Kings Grant Station and Kettle Run Station; and (iii) the Acquisition of Furniture, Fixtures and Equipment for said Renovations and Improvements, Together with such Other Work or Improvements as may be Necessary to Acquire such Fire Apparatus and Complete said Renovations and Improvements	12/11/07	\$ 3,500,000.00	\$ 3,495,833.13		\$ 4,166.87
Capital Improvement Program Consisting of: (a) acquisition of five (5) new fire rescue vehicles, together with the acquisition of all equipment necessary therefor or related thereto; (b) completion of various improvements at the Fire District's facilities including, but not limited to, the repair and / or reconstruction of the roofs and upgrades to the buildings systems to increase energy efficiency, together with the acquisition of all materials and equipment and completion of all work necessary therefor or related thereto	02/19/11	1,000,000.00	940.554.83	\$ 24,178.54	35,266.63
Capital Improvement Program Consisting of: (a) acquire two (2) new fire rescue vehicles, together with the	02/19/11	1,000,000.00	940,334.63	φ 24,176.54	33,200.03
acquisition of all equipment necessary therefor or related thereto; (b) acquire an air bottle refilling station, together with the acquisition of all equipment necessary therefor or related thereto	02/16/13	1,950,000.00	1,947,005.05		2,994.95
Capital Improvement Program Consisting of: (a) the acquisition of a Heavy Rescue Fire Apparatus, together with associated equipment; (b) renovations and improvements to the Main Street Station, Kings Grant Station and Kettle Run Station; and (c) the acquisition of furniture, fixtures, and equipment for said renovations and improvements, together with such other work or improvements as may be necessary or appropriate to acquire such fire apparatus and complete said					
renovations and improvements.	02/18/17	1,275,000.00		55,896.70	1,219,103.30
		\$ 7,725,000.00	\$ 6,383,393.01	80,075.24	\$ 1,261,531.75
Encumbrances for supplies and equipment ordered but not received is reported in the year the order is placed for budgetary purposes, but in the year the supplies are received for financial soporting purposes.				(3 000 00)	
for financial reporting purposes.				(3,808.00)	
Total expenditures reported on the statement of revenues, expenditures, and changes in fund balances - governmental funds (B-2).				\$ 76,267.24	



TOWNSHIP OF EVESHAM FIRE DISTRICT NO. 1

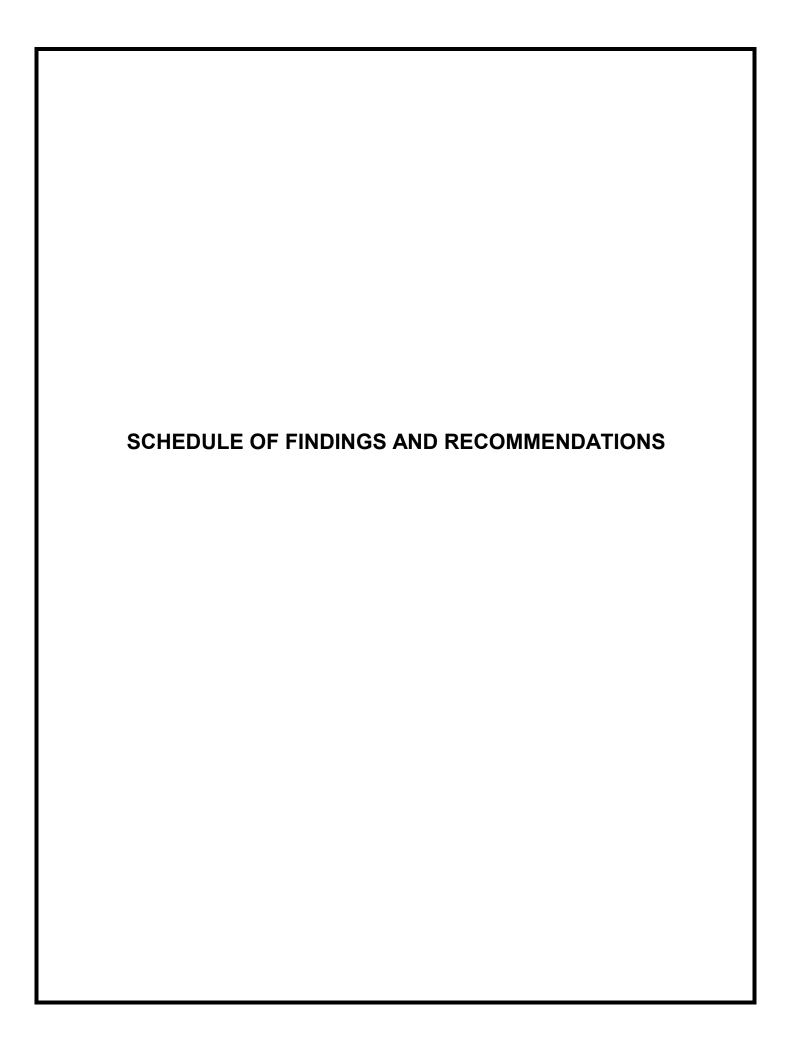
Schedule of General Obligation Bonds For the Year Ended December 31, 2017

<u>Issue</u>	Date of <u>Issue</u>	Amount of <u>Issue</u>	<u>Annual</u> <u>Date</u>	I <u>Maturities</u> <u>Amount</u>	Interest <u>Rate</u>	Balance <u>Jan. 1, 2017</u>	Decreased	Balance <u>Dec. 31, 2017</u>
General Obligation Bonds, Series 2009	03/26/09	\$ 3,500,000.00	11/01/18 11/01/19	\$ 665,000.00 700,000.00	4.625% 4.625%	\$ 2,010,000.00	\$ 645,000.00	\$ 1,365,000.00
General Obligation Bonds, Series 2014	02/26/14	1,950,000.00	02/01/18 02/01/19 02/01/20 02/01/21 02/01/22 02/01/23	150,000.00 150,000.00 250,000.00 250,000.00 250,000.00 250,000.00	2.490% 2.490% 2.490% 2.490% 2.490% 2.490%	4 000 000 00	440,000,00	4.550.000.00
			02/01/24	250,000.00	2.490%	1,690,000.00 \$ 3,700,000.00	140,000.00 \$ 785,000.00	1,550,000.00 2,915,000.00
Unamortized Premiums								7,471.51
Total General Obligation Bonds Payable								\$ 2,922,471.51

TOWNSHIP OF EVESHAM FIRE DISTRICT NO. 1

Debt Service Fund Budgetary Comparison Schedule For the Year Ended December 31, 2017

	Original <u>Budget</u>	Budget Modifications / <u>Transfers</u>	Final <u>Budget</u>	<u>Actual</u>	Variance Positive (Negative) Final to Actual
REVENUES:					
Amount of be Raised by Taxation to Support the District Budget	\$ 1,083,807.00		\$ 1,083,807.00	\$ 1,065,788.77	\$ (18,018.23)
EXPENDITURES:					
Principal Payments: General Obligation Bonds Bond Anticipation Notes	785,000.00 150,000.00		785,000.00 150,000.00	785,000.00 150,000.00	
Total Principal Payments	935,000.00		935,000.00	935,000.00	
Interest Payments: General Obligation Bonds Bond Anticipation Notes Other Bonds or Notes	127,657.00 3,150.00 18,000.00		127,657.00 3,150.00 18,000.00	127,638.77 3,150.00	18.23
Total Interest Payments	148,807.00		148,807.00	130,788.77	18,018.23
Total Expenditures	1,083,807.00		1,083,807.00	1,065,788.77	18,018.23
Excess (Deficiency) of Revenues Over (Under) Expenditures				-	
Fund Balance, January 1					
Fund Balance, December 31					



TOWNSHIP OF EVESHAM FIRE DISTRICT NO. 1

Schedule of Findings and Recommendations For the Year Ended December 31, 2017

Schedule of Financial Statement Findings

This section identifies the significant deficiencies, material weaknesses, and instances of noncompliance related to the financial statements that are required to be reported in accordance with *Government Auditing Standards* and with audit requirements as prescribed by the Bureau of Authority Regulation, Division of Local Government Services, Department of Community Affairs, State of New Jersey.

None.

TOWNSHIP OF EVESHAM FIRE DISTRICT NO. 1

Summary Schedule of Prior Year Audit Findings and Recommendations as Prepared by Management

This section identifies the status of prior year findings related to the financial statements that are required to be reported in accordance with *Government Auditing Standards*.

None.

39200

APPRECIATION

We express our appreciation for the assistance and courtesies rendered by the Fire District officials during the course of the audit.

Respectfully submitted,

BOWMAN & COMPANY LLP Certified Public Accountants

& Consultants